

WORKSHOP

AGREEMENT

CWA 16374-10

December 2011

ICS 35.240.40

English version

Extensions for Financial Services (XFS) interface specification Release 3.20 - Part 10: Sensors and Indicators Unit Device Class Interface Programmer's Reference

This CEN Workshop Agreement has been drafted and approved by a Workshop of representatives of interested parties, the constitution of which is indicated in the foreword of this Workshop Agreement.

The formal process followed by the Workshop in the development of this Workshop Agreement has been endorsed by the National Members of CEN but neither the National Members of CEN nor the CEN-CENELEC Management Centre can be held accountable for the technical content of this CEN Workshop Agreement or possible conflicts with standards or legislation.

This CEN Workshop Agreement can in no way be held as being an official standard developed by CEN and its Members.

This CEN Workshop Agreement is publicly available as a reference document from the CEN Members National Standard Bodies.

CEN members are the national standards bodies of Austria, Belgium, Bulgaria, Croatia, Cyprus, Czech Republic, Denmark, Estonia, Finland, France, Germany, Greece, Hungary, Iceland, Ireland, Italy, Latvia, Lithuania, Luxembourg, Malta, Netherlands, Norway, Poland, Portugal, Romania, Slovakia, Slovenia, Spain, Sweden, Switzerland and United Kingdom.



EUROPEAN COMMITTEE FOR STANDARDIZATION COMITÉ EUROPÉEN DE NORMALISATION EUROPÄISCHES KOMITEE FÜR NORMUNG

Management Centre: Avenue Marnix 17, B-1000 Brussels

© 2011 CEN All rights of exploitation in any form and by any means reserved worldwide for CEN national Members.

Table of Contents

Fo	Foreword		
1.		Introduction6	
	1.1	Background to Release 3.206	
	1.2	XFS Service-Specific Programming6	
2.		Sensors and Indicators Unit7	
	2.1	Enhanced Audio Controller Overview8	
3.		References 12	
4.		Info Commands 13	
	4.1	WFS_INF_SIU_STATUS13	
	4.2	WFS_INF_SIU_CAPABILITIES23	
	4.3	WFS_INF_SIU_GET_AUTOSTARTUP_TIME32	
5.		Execute Commands	
	5.1	WFS_CMD_SIU_ENABLE_EVENTS34	
	5.2	WFS_CMD_SIU_SET_PORTS42	
	5.3	WFS_CMD_SIU_SET_DOOR48	
	5.4	WFS_CMD_SIU_SET_INDICATOR49	
	5.5	WFS_CMD_SIU_SET_AUXILIARY51	
	5.6	WFS_CMD_SIU_SET_GUIDLIGHT53	
	5.7	WFS_CMD_SIU_RESET55	
	5.8	WFS_CMD_SIU_POWER_SAVE_CONTROL56	
	5.9	WFS_CMD_SIU_SET_AUTOSTARTUP_TIME57	
6.		Events	
	6.1	WFS_SRVE_SIU_PORT_STATUS59	
	6.2	WFS_EXEE_SIU_PORT_ERROR62	
	6.3	WFS_SRVE_SIU_POWER_SAVE_CHANGE65	
7.		C - Header file	

Foreword

This CWA is revision 3.20 of the XFS interface specification.

This CEN Workshop Agreement has been drafted and approved by a Workshop of representatives of interested parties on 2011-06-29, the constitution of which was supported by CEN following the public call for participation made on 1998-06-24. The specification is continuously reviewed and commented in the CEN/ISSS Workshop on XFS. It is therefore expected that an update of the specification will be published in due time as a CWA, superseding this revision 3.20.

A list of the individuals and organizations which supported the technical consensus represented by the CEN Workshop Agreement is available to purchasers from the CEN-CENELEC Management Centre. These organizations were drawn from the banking sector. The CEN/ISSS XFS Workshop gathered suppliers as well as banks and other financial service companies.

The CWA is published as a multi-part document, consisting of:

Part 1: Application Programming Interface (API) - Service Provider Interface (SPI) - Programmer's Reference

Part 2: Service Classes Definition - Programmer's Reference

Part 3: Printer and Scanning Device Class Interface Programmer's Reference

Part 4: Identification Card Device Class Interface - Programmer's Reference

Part 5: Cash Dispenser Device Class Interface - Programmer's Reference

Part 6: PIN Keypad Device Class Interface - Programmer's Reference

Part 7: Check Reader/Scanner Device Class Interface - Programmer's Reference

Part 8: Depository Device Class Interface - Programmer's Reference

Part 9: Text Terminal Unit Device Class Interface - Programmer's Reference

Part 10: Sensors and Indicators Unit Device Class Interface - Programmer's Reference

Part 11: Vendor Dependent Mode Device Class Interface - Programmer's Reference

Part 12: Camera Device Class Interface - Programmer's Reference

Part 13: Alarm Device Class Interface - Programmer's Reference

Part 14: Card Embossing Unit Class Interface - Programmer's Reference

Part 15: Cash-In Module Device Class Interface - Programmer's Reference

Part 16: Card Dispenser Device Class Interface - Programmer's Reference

Part 17: Barcode Reader Device Class Interface - Programmer's Reference

Part 18: Item Processing Module Device Class Interface- Programmer's Reference

Parts 19 - 28: Reserved for future use.

Parts 29 through 47 constitute an optional addendum to this CWA. They define the integration between the SNMP standard and the set of status and statistical information exported by the Service Providers.

Part 29: XFS MIB Architecture and SNMP Extensions

Part 30: XFS MIB Device Specific Definitions - Printer Device Class

Part 31: XFS MIB Device Specific Definitions - Identification Card Device Class

Part 32: XFS MIB Device Specific Definitions - Cash Dispenser Device Class

Part 33: XFS MIB Device Specific Definitions - PIN Keypad Device Class

Part 34: XFS MIB Device Specific Definitions - Check Reader/Scanner Device Class

Part 35: XFS MIB Device Specific Definitions - Depository Device Class

Part 36: XFS MIB Device Specific Definitions - Text Terminal Unit Device Class

Part 37: XFS MIB Device Specific Definitions - Sensors and Indicators Unit Device Class

CWA 16374-10:2011 (E)

Part 38: XFS MIB Device Specific Definitions - Camera Device Class

Part 39: XFS MIB Device Specific Definitions - Alarm Device Class

Part 40: XFS MIB Device Specific Definitions - Card Embossing Unit Device Class

Part 41: XFS MIB Device Specific Definitions - Cash-In Module Device Class

Part 42: Reserved for future use.

Part 43: XFS MIB Device Specific Definitions - Vendor Dependent Mode Class

Part 44: XFS MIB Application Management

Part 45: XFS MIB Device Specific Definitions - Card Dispenser Device Class

Part 46: XFS MIB Device Specific Definitions - Barcode Reader Device Class

Part 47: XFS MIB Device Specific Definitions - Item Processing Module Device Class

Parts 48 - 60 are reserved for future use.

Part 61: Application Programming Interface (API) - Service Provider Interface (SPI) - Migration from Version 3.10 (see CWA 15748) to Version 3.20 (this CWA) - Programmer's Reference

Part 62: Printer and Scanning Device Class Interface - Migration from Version 3.10 (CWA 15748) to Version 3.20 (this CWA) - Programmer's Reference

Part 63: Identification Card Device Class Interface - Migration from Version 3.10 (see CWA 15748) to Version 3.20 (this CWA) - Programmer's Reference

Part 64: Cash Dispenser Device Class Interface - Migration from Version 3.10 (see CWA 15748) to Version 3.20 (this CWA) - Programmer's Reference

Part 65: PIN Keypad Device Class Interface - Migration from Version 3.10 (see CWA 15748) to Version 3.20 (this CWA) - Programmer's Reference

Part 66: Check Reader/Scanner Device Class Interface - Migration from Version 3.10 (see CWA 15748) to Version 3.20 (this CWA) - Programmer's Reference

Part 67: Depository Device Class Interface - Migration from Version 3.10 (see CWA 15748) to Version 3.20 (this CWA) - Programmer's Reference

Part 68: Text Terminal Unit Device Class Interface - Migration from Version 3.10 (see CWA 15748) to Version 3.20 (this CWA) - Programmer's Reference

Part 69: Sensors and Indicators Unit Device Class Interface - Migration from Version 3.10 (see CWA 15748) to Version 3.20 (this CWA) - Programmer's Reference

Part 70: Vendor Dependent Mode Device Class Interface - Migration from Version 3.10 (see CWA 15748) to Version 3.20 (this CWA) - Programmer's Reference

Part 71: Camera Device Class Interface - Migration from Version 3.10 (see CWA 15748) to Version 3.20 (this CWA) - Programmer's Reference

Part 72: Alarm Device Class Interface - Migration from Version 3.10 (see CWA 15748) to Version 3.20 (this CWA) - Programmer's Reference

Part 73: Card Embossing Unit Device Class Interface - Migration from Version 3.10 (CWA 15748) to Version 3.20 (this CWA) - Programmer's Reference

Part 74: Cash-In Module Device Class Interface - Migration from Version 3.10 (see CWA 15748) to Version 3.20 (this CWA) - Programmer's Reference

Part 75: Card Dispenser Device Class Interface - Migration from Version 3.10 (see CWA 15748) to Version 3.20 (this CWA) - Programmer's Reference

Part 76: Barcode Reader Device Class Interface - Migration from Version 3.10 (see CWA 15748) to Version 3.20 (this CWA) - Programmer's Reference

Part 77: Item Processing Module Device Class Interface - Migration from Version 3.10 (see CWA 15748) to Version 3.20 (this CWA) - Programmer's Reference

In addition to these Programmer's Reference specifications, the reader of this CWA is also referred to a

complementary document, called Release Notes. The Release Notes contain clarifications and explanations on the CWA specifications, which are not requiring functional changes. The current version of the Release Notes is available online from http://www.cen.eu/cen/pages/default.aspx.

The information in this document represents the Workshop's current views on the issues discussed as of the date of publication. It is furnished for informational purposes only and is subject to change without notice. CEN/ISSS makes no warranty, express or implied, with respect to this document.

The formal process followed by the Workshop in the development of the CEN Workshop Agreement has been endorsed by the National Members of CEN but neither the National Members of CEN nor the CEN-CENELEC Management Centre can be held accountable for the technical content of the CEN Workshop Agreement or possible conflict with standards or legislation. This CEN Workshop Agreement can in no way be held as being an official standard developed by CEN and its members.

The final review/endorsement round for this CWA was started on 2011-06-23 and was successfully closed on 2011-07-23. The final text of this CWA was submitted to CEN for publication on 2011-08-26.

This CEN Workshop Agreement is publicly available as a reference document from the National Members of CEN: Austria, Belgium, Bulgaria, Croatia, Cyprus, Czech Republic, Denmark, Estonia, Finland, France, Germany, Greece, Hungary, Iceland, Ireland, Italy, Latvia, Lithuania, Luxembourg, Malta, Netherlands, Norway, Poland, Portugal, Romania, Slovakia, Slovenia, Spain, Sweden, Switzerland and the United Kingdom.

Comments or suggestions from the users of the CEN Workshop Agreement are welcome and should be addressed to the CEN-CENELEC Management Centre.

3.00	October 18, 2000	Initial release.
3.01	November 16, 2001	Addition of an enhanced audio device. Required for support of American Disabilities Act.
3.10	November 29, 2007	For a description of changes from version 3.00 to version 3.10 see the SIU 3.10 Migration document.
3.20	March 2nd, 2011	For a description of changes from version 3.10 to version 3.20 see the SIU 3.20 Migration document.

Revision History:

1. Introduction

1.1 Background to Release 3.20

The CEN/ISSS XFS Workshop aims to promote a clear and unambiguous specification defining a multi-vendor software interface to financial peripheral devices. The XFS (eXtensions for Financial Services) specifications are developed within the CEN/ISSS (European Committee for Standardization/Information Society Standardization System) Workshop environment. CEN/ISSS Workshops aim to arrive at a European consensus on an issue that can be published as a CEN Workshop Agreement (CWA).

The CEN/ISSS XFS Workshop encourages the participation of both banks and vendors in the deliberations required to create an industry standard. The CEN/ISSS XFS Workshop achieves its goals by focused sub-groups working electronically and meeting quarterly.

Release 3.10 of the XFS specification is based on a C API and is delivered with the continued promise for the protection of technical investment for existing applications. This release of the XFS specification has been prompted by a series of factors.

There has been a technical imperative to extend the scope of the existing specification to include new devices, such as the Barcode Reader, Card Dispenser and Item Processing Module.

Similarly, there has also been pressure, through implementation experience and additional requirements, to extend the functionality and capabilities of the existing devices covered by the specification.

1.2 XFS Service-Specific Programming

The service classes are defined by their service-specific commands and the associated data structures, error codes, messages, etc. These commands are used to request functions that are specific to one or more classes of Service Providers, but not all of them, and therefore are not included in the common API for basic or administration functions.

When a service-specific command is common among two or more classes of Service Providers, the syntax of the command is as similar as possible across all services, since a major objective of XFS is to standardize function codes and structures for the broadest variety of services. For example, using the **WFSExecute** function, the commands to read data from various services are as similar as possible to each other in their syntax and data structures.

In general, the specific command set for a service class is defined as a superset of the specific capabilities likely to be provided by the developers of the services of that class; thus any particular device will normally support only a subset of the defined command set.

There are three cases in which a Service Provider may receive a service-specific command that it does not support:

The requested capability is defined for the class of Service Providers by the XFS specification, the particular vendor implementation of that service does not support it, and the unsupported capability is *not* considered to be fundamental to the service. In this case, the Service Provider returns a successful completion, but does no operation. An example would be a request from an application to turn on a control indicator on a passbook printer; the Service Provider recognizes the command, but since the passbook printer it is managing does not include that indicator, the Service Provider does no operation and returns a successful completion to the application.

The requested capability is defined for the class of Service Providers by the XFS specification, the particular vendor implementation of that service does not support it, and the unsupported capability *is* considered to be fundamental to the service. In this case, a WFS_ERR_UNSUPP_COMMAND error is returned to the calling application. An example would be a request from an application to a cash dispenser to dispense coins; the Service Provider recognizes the command but, since the cash dispenser it is managing dispenses only notes, returns this error.

The requested capability is *not* defined for the class of Service Providers by the XFS specification. In this case, a WFS_ERR_INVALID_COMMAND error is returned to the calling application.

This design allows implementation of applications that can be used with a range of services that provide differing subsets of the functionalities that are defined for their service class. Applications may use the **WFSGetInfo** and **WFSAsyncGetInfo** commands to inquire about the capabilities of the service they are about to use, and modify their behavior accordingly, or they may use functions and then deal with WFS_ERR_UNSUPP_COMMAND error returns to make decisions as to how to use the service.

2. Sensors and Indicators Unit

This specification describes the functionality of the services provided by the Sensors and Indicators Unit (SIU) services under WOSA/XFS, by defining the service-specific commands that can be issued, using the **WFSGetInfo**, **WFSAsyncGetInfo**, **WFSAsyncGetInfo**, **WFSAsyncExecute** functions.

This section describes the functions provided by a generic Sensors and Indicators Unit service. This service allows for the operation of the following categories of ports:

- Door sensors, such as cabinet, safe or vandal shield doors.
- Alarm sensors, such as tamper, seismic or heat sensors.
- Generic sensors, such as proximity or ambient light sensors.
- Key switch sensors, such as the ATM operator switch.
- Lamp/sign indicators, such as fascia light or audio indicators.
- Auxiliary indicators.
- Enhanced Audio Controller, for use by the partially sighted.

In self-service devices, the sensors and indicators unit is capable of dealing with external sensors, such as door switches, locks, alarms and proximity sensors, as well as external indicators, such as turning on lamps or heating.

CWA 16374-10:2011 (E)

2.1 Enhanced Audio Controller Overview

The Enhanced Audio Controller is provided to support the requirements of the American Disabilities Act. The Enhanced Audio Controller device controls how private and public audio are broadcast when a headset is inserted into/removed from the Audio Jack, and when the Handset is off-hook/on-hook. In the following 'Privacy Device' is used to refer to either the headset or handset. This device allows audio feedback publicly and/or via the consumer's Privacy Device (vendor hardware permitting). For privacy, the device allows input to only be directed to the consumers' Privacy Device. In 'auto' and 'semi-auto' mode (and where the vendor's hardware allows), public transmission of audio can be automatically inhibited when the consumer's Privacy Device is activated. In 'auto' mode (and where the vendor's hardware allows), public transmission of audio can be automatically re-activated when the consumer's Privacy Device is deactivated.

The Enhanced Audio Controller provides the application with the following information:

- If a Privacy Device is activated (headset connected/handset off the hook).
- Whether the audio output is to the speakers or to the Privacy Device.
- Privacy/public mode: i.e. whether the activation of the Privacy Device automatically switches public audio on or off.

The device is managed by the sensors WFS_SIU_ENHANCEDAUDIO, WFS_SIU_HANDSETSENSOR, and an auxiliary WFS_SIU_ENHANCEDAUDIOCONTROL.

The WFS_SIU_ENHANCEDAUDIO sensor is used to:

- Provide information on the presence of the Audio Jack device.
- To report whether a headset is currently attached.
- Report state change events when a headset is inserted or removed.

The WFS_SIU_HANDSETSENSOR sensor is used to:

- Provide information on the presence of the handset device.
- To report whether a handset is currently off the hook.
- Report state change events when a handset is taken off the hook or put on the hook.

The WFS_SIU_ENHANCEDAUDIOCONTROL auxiliary is used to control the behavior of the Enhanced Audio Controller. It allows the application to:

- Set the mode of the Enhanced Audio Controller auto mode, semi-auto mode or manual mode.
- Set the state of the Enhanced Audio Controller- public or private.

A full description of auto, semi-auto and manual mode, as well as public and private states is contained in the following pages.

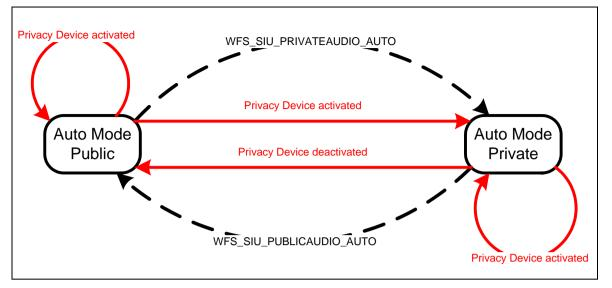
The following describes the device behavior during auto and manual mode.

Auto Mode

In auto mode, when a consumer activates the Privacy Device, the audio is automatically directed to the Privacy Device and the audio is no longer sent to the speakers. When the Privacy Device is deactivated, the audio is redirected to the speakers. The following state diagram completely describes the behavior of the device in auto mode.

State Description

Auto Mode PublicAudio output is played through the public speakers only.Auto Mode PrivateAudio is played through the consumer's Privacy Device only.



Auto Mode State Diagram 1

The dashed-line transitions are caused by application calls to WFS_CMD_SIU_SET_PORTS or WFS_CMD_SIU_SET_AUXILIARY for the WFS_SIU_ENHANCEDAUDIOCONTROL auxiliary with values of WFS_SIU_PRIVATEAUDIO_AUTO or WFS_SIU_PUBLICAUDIO_AUTO.

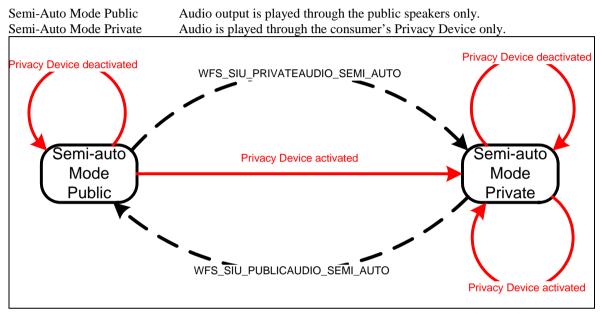
Note that some vendor implementations may not have the ability to allow the application to command the Service Provider to transition between public and private states. To determine if this feature is available, the application can query the field *fwAuxiliaries[WFS_SIU_ENHANCEDAUDIOCONTROL]* in the WFSSIUCAPS structure.

Semi-Auto Mode

This mode is required to ensure customer sensitive information is not broadcast via the public speakers when the consumer's Privacy Device is deliberately or otherwise deactivated.

In semi-auto mode, when a consumer's Privacy Device is activated, the audio is automatically directed to the Privacy Device and the audio is no longer sent to the speakers. When the Privacy Device is deactivated the audio remains directed at the existing interface (i.e. not the speakers). If required, the application must explicitly return the device to its public state if audio is required via the speakers. The following state diagram completely describes the behavior of the device in auto mode.

State Description



Semi-Auto Mode State Diagram 2

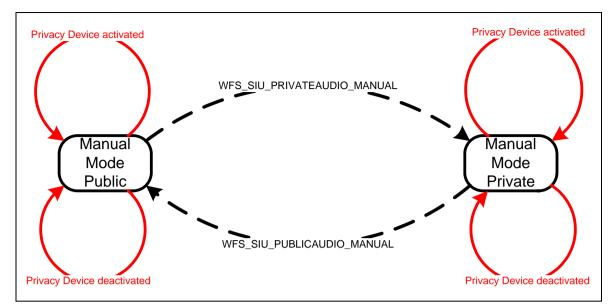
The dashed-line transitions are caused by application calls to WFS_CMD_SIU_SET_PORTS or WFS_CMD_SIU_SET_AUXILIARY for the WFS_SIU_ENHANCEDAUDIOCONTROL auxiliary with values of WFS_SIU_PRIVATEAUDIO_AUTO or WFS_SIU_PUBLICAUDIO_AUTO.

Manual Mode

In manual mode, when a consumer's Privacy Device is activated, the audio remains directed at the existing interface (i.e. the speaker), The application must explicitly change to the other mode, if required. Note that the application must explicitly return the device to its public state if audio is required via the speakers. The following state diagram completely describes the behavior of the device in manual mode.

State Description

Manual Mode Public Manual Mode Private Audio output is played through the public speakers only. Audio is played through the consumer's Privacy Device only.



Manual Mode State Diagram 1

The dashed-line transitions are caused by application calls to WFS_CMD_SIU_SET_PORTS or WFS_CMD_SIU_SET_AUXILIARY for the WFS_SIU_ENHANCEDAUDIOCONTROL auxiliary with values of WFS_SIU_PRIVATEAUDIO_MANUAL or WFS_SIU_PUBLICAUDIO_MANUAL.

Inter-Mode Behavior

The values described in the previous sections (_AUTO, _SEMI_AUTO, and _MANUAL, etc) can also be used to move from one mode to another. This will then change the mode of the device.

Notes:

- Note that if a vendor device does not support auto mode, or semi-auto mode then the WFS_EXEE_SIU_PORT_ERROR event is received on any attempt to call WFS_CMD_SIU_SET_PORTS, etc. with the WFS_SIU_PUBLICAUDIO_AUTO, WFS_SIU_PRIVATEAUDIO_AUTO, WFS_SIU_PUBLICAUDIO_SEMI_AUTO, and WFS_SIU_PRIVATEAUDIO_SEMI_AUTO settings. The same event is generated if calls to change the mode to manual are received when the vendor device does not support manual mode.
- The existing *WFS_SIU_VOLUME* auxiliary can be used to control the volume setting of any audio delivered to a connected Privacy Device, as well as the speakers. Independent volume control of the speakers and Privacy Device is not supported.
- Any 'beep' tones generated by the PINPAD, etc will be fed to a connected Privacy Device (vendor hardware permitting).

3. References

1. XFS Application Programming Interface (API)/Service Provider Interface (SPI), Programmer's Reference Revision 3.20

4. Info Commands

WFS_INF_SIU_STATUS 4.1

Description This command reports the full range of information available, including the information that is provided by the Service Provider.

Input Param None.

Output Param LPWFSSIUSTATUS lpStatus;

typedef struct _wfs_siu_status {			
WORD	fwDevice;		
WORD	<pre>fwSensors [WFS_SIU_SENSORS_SIZE];</pre>		
WORD	<pre>fwDoors [WFS_SIU_DOORS_SIZE];</pre>		
WORD	<pre>fwIndicators [WFS_SIU_INDICATORS_SIZE];</pre>		
WORD	<pre>fwAuxiliaries [WFS_SIU_AUXILIARIES_SIZE];</pre>		
WORD	<pre>fwGuidLights [WFS_SIU_GUIDLIGHTS_SIZE];</pre>		
LPSTR	lpszExtra;		
USHORT	usPowerSaveRecoveryTime;		
WORD	wAntiFraudModule;		
} WFSSIUSTATUS,	*LPWFSSIUSTATUS;		

fwDevice

Specifies the state of the Sensors and Indicators Unit device as one of the following flags:

Value	
-------	--

Value	Meaning
WFS_SIU_DEVONLINE	The device is online (i.e. powered on and operable).
WFS_SIU_DEVOFFLINE	The device is offline (e.g. the operator has taken the device offline by turning a switch or pulling out the device).
WFS_SIU_DEVPOWEROFF	The device is powered off or physically not connected.
WFS_SIU_DEVNODEVICE	There is no device intended to be there; e.g. this type of self service machine does not contain such a device or it is internally not configured.
WFS_SIU_DEVHWERROR	The device is inoperable due to a hardware error.
WFS_SIU_DEVUSERERROR	The device is present but a person is preventing proper operation.
WFS_SIU_DEVBUSY	The device is busy and unable to process an execute command at this time.
WFS_SIU_DEVFRAUDATTEMPT	The device is present but is inoperable because it has detected a fraud attempt.
WFS_SIU_DEVPOTENTIALFRAUD	The device has detected a potential fraud attempt and is capable of remaining in service. In this case the application should make the decision as to whether to take the device offline.

fwSensors [...]

Specifies the state of the sensors. A number of sensor types are defined below. Vendor specific sensors are defined starting from the end of the array. The maximum sensor index is WFS_SIU_SENSORS_MAX.

fwSensors [WFS_SIU_OPERATORSWITCH]

Specifies the state of the Operator Switch(es). This switch is used to tell the terminal if an operator/supervisor wants to change the state from Run to Operators/Supervisors mode or vice versa. The Run mode is used for normal consumer operations/transactions. The Maintenance mode is used when replenishing the terminal. The Supervisor mode is used when operating the terminal for service and testing. Supervisor mode has higher priority than Maintenance mode. Specified as one of the following flags:

Value	Meaning
WFS_SIU_NOT_AVAILABLE	The status is not available.
WFS_SIU_RUN	The switch is in Run mode.
WFS_SIU_MAINTENANCE	The switch is in Maintenance mode.
WFS_SIU_SUPERVISOR	The switch is in Supervisor mode.

fwSensors [WFS_SIU_TAMPER]

Specifies the state of the Tamper Sensor for the terminal. This sensor indicates whether the terminal has been tampered with (such as a burglar attempt). Specified as one of the following flags:

Value	Meaning
WFS_SIU_NOT_AVAILABLE	The status is not available.
WFS_SIU_OFF	There is no indication of a tampering
	attempt.
WFS_SIU_ON	There has been a tampering attempt.

fwSensors [WFS_SIU_INTTAMPER]

Specifies the state of the Internal Tamper Sensor for the internal alarm. This sensor indicates whether the internal alarm has been tampered with (such as a burglar attempt). Specified as one of the following flags:

Value	Meaning
WFS_SIU_NOT_AVAILABLE	The status is not available.
WFS_SIU_OFF	There is no indication of a tampering
	attempt.
WFS SIU ON	There has been a tampering attempt.

fwSensors [WFS_SIU_SEISMIC]

Specifies the state of the Seismic Sensor. This sensor indicates whether the terminal has been shaken (e.g. burglar attempt or seismic activity). Specified as one of the following flags:

Value	Meaning
WFS_SIU_NOT_AVAILABLE	The status is not available.
WFS_SIU_OFF	The seismic activity has not been high
	enough to trigger the sensor.
WFS_SIU_ON	The seismic or other activity has triggered
	the sensor.

fwSensors [WFS_SIU_HEAT]

Specifies the state of the Heat Sensor. This sensor is triggered by excessive heat (fire) near the terminal. Specified as one of the following flags:

Value	Meaning
WFS_SIU_NOT_AVAILABLE	The status is not available.
WFS_SIU_OFF	The heat has not been high enough to trigger
	the sensor.
WFS_SIU_ON	The heat has been high enough to trigger the
	sensor.

fwSensors [WFS_SIU_PROXIMITY]

Specifies the state of the Proximity Sensor. This sensor is triggered by movements around the terminal. Specified as one of the following flags:

Value	Meaning
WFS_SIU_NOT_AVAILABLE	The status is not available.
WFS_SIU_PRESENT	The sensor is showing that there is someone
	present at the terminal.
WFS_SIU_NOT_PRESENT	The sensor can not sense any people around
	the terminal.

fwSensors [WFS_SIU_AMBLIGHT]

Specifies the state of the Ambient Light Sensor. This sensor indicates the level of ambient light around the terminal. Interpretation of this value is vendor-specific and therefore it is not guaranteed to report a consistent actual ambient light level across different vendor hardware. Specified as one of the following flags:

Value	Meaning
WFS_SIU_NOT_AVAILABLE	The status is not available.
WFS_SIU_VERY_DARK	The level of light is: very dark.
WFS_SIU_DARK	The level of light is: dark.
WFS_SIU_MEDIUM_LIGHT	The level of light is: medium light.
WFS_SIU_LIGHT	The level of light is: light.
WFS_SIU_VERY_LIGHT	The level of light is: very light.

fwSensors [WFS SIU ENHANCEDAUDIO]

Specifies the presence or absence of a consumer's headphone connected to the Audio Jack. Specified as one of the following flags:

Value	Meaning
WFS_SIU_NOT_AVAILABLE	The status is not available.
WFS_SIU_PRESENT	There is a headset connected.
WFS_SIU_NOT_PRESENT	There is no headset connected.

fwSensors [WFS_SIU_BOOT_SWITCH]

Specifies the state of the Boot Switch Sensor. This sensor is triggered whenever the terminal is about to be rebooted or shutdown due to a delayed effect switch. Specified as one of the following flags:

Value	Meaning
WFS_SIU_NOT_AVAILABLE	The status is not available.
WFS_SIU_ON	The terminal is about to be rebooted or
	shutdown.
WFS_SIU_OFF	The sensor has not been triggered.

fwSensors [WFS_SIU_CONSUMER_DISPLAY]

Specifies the state of the Consumer Display. Specified as one of the following flags:

Value	Meaning
WFS_SIU_NOT_AVAILABLE	The status is not available.
WFS_SIU_OFF	The Consumer Display is switched off.
WFS_SIU_ON	The Consumer Display is in a good state and
	is turned on.
WFS_SIU_DISPLAY_ERROR	The Consumer Display is in an error state.

WFS_SIU_DISPLAY_ERROR

fwSensors [WFS_SIU_OPERATOR_CALL_BUTTON]

Specifies the state of the Operator Call Button as one of the following flags:

Value	Meaning
WFS_SIU_NOT_AVAILABLE	The status is not available.
WFS_SIU_OFF	The Operator Call Button is released (not
	pressed).
WFS_SIU_ON	The Operator Call Button is being pressed.

fwSensors [WFS_SIU_HANDSETSENSOR]

Specifies the state of the Handset, which is a device similar to a telephone receiver. Specified as one of the following flags:

Value	Meaning
WFS_SIU_NOT_AVAILABLE	The status is not available.
WFS_SIU_OFF_THE_HOOK	The Handset is off the hook.
WFS_SIU_ON_THE_HOOK	The Handset is on the hook.

fwSensors [WFS_SIU_GENERALINPUTPORT]

Specifies the state of the vendor dependent General-Purpose Input Ports as a bitmap. Before making use of the General-Purpose Input Ports the vendor should examine if the required functionality is covered in this or other device classes as a vendor independent feature. Each bit of this value represents one General-Purpose Input Port and is specified as one of the following binary values:

Value	Meaning
0	The General-Purpose Input Port is turned
	off.
1	The General-Purpose Input Port is turned on.

The following flags can be used to reference each General-Purpose Input Port.

Value	Meaning
WFS_SIU_GPP1	General-Purpose Input Port 1.
WFS_SIU_GPP2	General-Purpose Input Port 2.
 WFS_SIU_GPP16	General-Purpose Input Port 16.

fwDoors [...]

Specifies the state of the doors. A number of door types are defined below. Vendor specific doors are defined starting from the end of the array. The maximum door index is WFS_SIU_DOORS_MAX.

fwDoors [WFS_SIU_CABINET]

Specifies a summary of the states of the Cabinet Doors. A more detailed status may be available through the door specific state for e.g. WFS_SIU_CABINET_REAR. Cabinet Doors are doors that open up for consumables, and hardware that does not have to be in a secure place. Specified as one of the following flags:

Value	Meaning
WFS_SIU_NOT_AVAILABLE	The status is not available.
WFS_SIU_CLOSED	All Cabinet Doors are closed.
WFS_SIU_OPEN	At least one of the Cabinet Doors is open.
WFS_SIU_LOCKED	All Cabinet Doors are closed and locked.
WFS_SIU_BOLTED	All Cabinet Doors are closed, locked and
	bolted.

fwDoors [WFS_SIU_SAFE]

Specifies the state of the Safe Doors. Safe Doors are doors that open up for secure hardware, such as the note dispenser, the security device, etc. Specified as one of the following flags:

Value	Meaning
WFS_SIU_NOT_AVAILABLE	The status is not available.
WFS_SIU_CLOSED	The Safe Doors are closed.
WFS_SIU_OPEN	At least one of the Safe Doors is open.
WFS_SIU_LOCKED	The Safe Doors are closed and locked.
WFS_SIU_BOLTED	The Safe Doors are closed, locked and
	bolted.

fwDoors [WFS_SIU_VANDALSHIELD]

Specifies the state of the Vandal Shield. The Vandal Shield is a door that open up for consumer access to the terminal. Specified as one of the following flags:

Value	Meaning
WFS_SIU_NOT_AVAILABLE	The status is not available.
WFS_SIU_CLOSED	The Vandal Shield is closed.
WFS_SIU_OPEN	The Vandal Shield is open.
WFS_SIU_LOCKED	The Vandal Shield is closed and locked.
WFS_SIU_SERVICE	The Vandal Shield is in service position.
WFS_SIU_KEYBOARD	The Vandal Shield position permits access to
	the keyboard.
WFS_SIU_AJAR	The Vandal Shield is ajar.
WFS_SIU_JAMMED	The Vandal Shield is jammed.

fwDoors [WFS_SIU_CABINET_FRONT]

Specifies the overall state of the Front Cabinet Doors (the overall status for all cabinet doors is available through the status for WFS_SIU_CABINET). The front is defined as the side facing the customer/consumer. Cabinet Doors are doors that open up for consumables, and hardware that does not have to be in a secure place. Specified as one of the following flags:

Value	Meaning
WFS_SIU_NOT_AVAILABLE	The status is not available.
WFS_SIU_CLOSED	All Front Cabinet Doors are closed.
WFS_SIU_OPEN	At least one of the Front Cabinet Doors is
WFS_SIU_LOCKED WFS_SIU_BOLTED	open. All Front Cabinet Doors are closed and locked. All Front Cabinet Doors are closed, locked and bolted.

fwDoors [WFS_SIU_CABINET_REAR]

Specifies the overall state of the Rear Cabinet Doors (the overall status for all cabinet doors is available through the status for WFS_SIU_CABINET). The rear is defined as the side opposite the side facing the customer/consumer. Cabinet Doors are doors that open up for consumables, and hardware that does not have to be in a secure place. Specified as one of the following flags:

Value	Meaning
WFS_SIU_NOT_AVAILABLE	The status is not available.
WFS_SIU_CLOSED	All Rear Cabinet Doors are closed.
WFS_SIU_OPEN	At least one of the Rear Cabinet Doors is
WFS_SIU_LOCKED WFS_SIU_BOLTED	open. All Rear Cabinet Doors are closed and locked. All Rear Cabinet Doors are closed, locked and bolted.

fwDoors [WFS_SIU_CABINET_LEFT]

Specifies the overall state of the Left Cabinet Doors (the overall status for all cabinet doors is available through the status for WFS_SIU_CABINET). The left is defined as the side to the left as seen by the customer/consumer. Cabinet Doors are doors that open up for consumables, and hardware that does not have to be in a secure place. Specified as one of the following flags:

Value	Meaning
WFS_SIU_NOT_AVAILABLE	The status is not available.
WFS_SIU_CLOSED	All Left Cabinet Doors are closed.
WFS_SIU_OPEN	At least one of the Left Cabinet Doors is
WFS SIU LOCKED	open. All Left Cabinet Doors are closed and
	locked.
WFS_SIU_BOLTED	All Left Cabinet Doors are closed, locked
	and bolted.

fwDoors [WFS_SIU_CABINET_RIGHT]

Specifies the overall state of the Right Cabinet Doors (the overall status for all cabinet doors is available through the status for WFS_SIU_CABINET). The right is defined as the side to the right as seen by the customer/consumer. Cabinet Doors are doors that open up for consumables, and hardware that does not have to be in a secure place. Specified as one of the following flags:

Value	Meaning
WFS_SIU_NOT_AVAILABLE	The status is not available.
WFS_SIU_CLOSED	All Right Cabinet Doors are closed.
WFS_SIU_OPEN	At least one of the Right Cabinet Doors is
WFS_SIU_LOCKED	open. All Right Cabinet Doors are closed and
WFS_SIU_BOLTED	locked. All Right Cabinet Doors are closed, locked and bolted.

fwIndicators [...]

Specifies the state of the indicators. A number of indicator types are defined below. Vendor specific indicators are defined starting from the end of the array. The maximum indicator index is WFS_SIU_INDICATORS_MAX.

fwIndicators [WFS_SIU_OPENCLOSE]

Specifies the state of the Open/Closed Indicator as one of the following flags:

Value	Meaning
WFS_SIU_NOT_AVAILABLE	The status is not available.
WFS_SIU_CLOSED	The terminal is closed for a consumer.
WFS_SIU_OPEN	The terminal is open to be used by a
	consumer.

fwIndicators [WFS_SIU_FASCIALIGHT]

Specifies the state of the Fascia Light as one of the following flags:

Value	Meaning
WFS_SIU_NOT_AVAILABLE	The status is not available.
WFS_SIU_OFF	The Fascia Light is turned off.
WFS_SIU_ON	The Fascia Light is turned on.

fwIndicators [WFS_SIU_AUDIO]

Specifies the state of the Audio Indicator as one of the following flags of type A and B, or as WFS_SIU_CONTINUOUS in combination with one of the flags of type B: Interpretation of this value is vendor-specific and therefore it is not possible to guarantee a consistent actual sound pattern across different vendor hardware.

Value	Meaning	Туре
WFS_SIU_NOT_AVAILABLE	The status is not available.	А
WFS_SIU_OFF	The Audio Indicator is turned off.	А
WFS_SIU_KEYPRESS	The Audio Indicator sounds a key click signal.	В
WFS_SIU_EXCLAMATION	The Audio Indicator sounds an exclamation signal.	В
WFS_SIU_WARNING	The Audio Indicator sounds a warning signal.	В
WFS_SIU_ERROR	The Audio Indicator sounds an error signal.	В
WFS_SIU_CRITICAL	The Audio Indicator sounds a critical signal.	В
WFS_SIU_CONTINUOUS	The Audio Indicator sound is turned on continuously.	C

fwIndicators [WFS_SIU_HEATING]

Specifies the state of the Internal Heating as one of the following flags:

Value	Meaning
WFS_SIU_NOT_AVAILABLE	The status is not available.
WFS_SIU_OFF	The Internal Heating is turned off.
WFS_SIU_ON	The Internal Heating is turned on.

fwIndicators [*WFS_SIU_CONSUMER_DISPLAY_BACKLIGHT*] Specifies the state of the Consumer Display Backlight as one of the following:

Value	Meaning
WFS_SIU_NOT_AVAILABLE	The status is not available.
WFS_SIU_OFF	The Consumer Display Backlight is turned
	off.
WFS_SIU_ON	The Consumer Display Backlight is turned
	on.

fwIndicators [WFS_SIU_SIGNAGEDISPLAY]

Specifies the state of the Signage Display. The Signage Display is a lighted banner or marquee that can be used to display information or an advertisement. Any dynamic data displayed must be loaded by a means external to the Service Provider. Specified as one of the following flags:

Value	Meaning
WFS_SIU_NOT_AVAILABLE	The status is not available.
WFS_SIU_OFF	The Signage Display is turned off.
WFS_SIU_ON	The Signage Display is turned on.

fwIndicators [WFS_SIU_TRANSINDICATOR]

Specifies the state of the Transaction Indicators as a bitmap. Each bit of this value represents one Transaction Indicator and is specified as one of the following binary values:

Value	Meaning
0	The Transaction Indicator is turned off.
1	The Transaction Indicator is turned on.

The following flags can be used to reference each Transaction Indicator.

Value	Meaning	
WFS_SIU_LAMP1	Transaction Indicator 1.	
WFS_SIU_LAMP2	Transaction Indicator 2.	
 WFS_SIU_LAMP16	Transaction Indicator 16.	

fwIndicators [WFS_SIU_GENERALOUTPUTPORT]

Specifies the state of the vendor dependent General-Purpose Output Ports as a bitmap. Before making use of the General-Purpose Output Ports the vendor should examine if the required functionality is covered in this or other device classes as a vendor independent feature. Each bit of this value represents one General-Purpose Output Port and is specified as one of the following binary values:

Value	Meaning
0	The General-Purpose Output Port is turned
	off.
1	The General-Purpose Output Port is turned
	on.

The following flags can be used to reference each General-Purpose Output Port.

Value	Meaning
WFS_SIU_GPP1	General-Purpose Output Port 1.
WFS_SIU_GPP2	General-Purpose Output Port 2.
 WFS_SIU_GPP16	General-Purpose Output Port 16.

fwAuxiliaries [...]

Specifies the state of the auxiliary indicators. A number of auxiliary indicator types are defined below. Vendor specific auxiliaries are defined starting from the end of the array. The maximum auxiliary index is WFS_SIU_AUXILIARIES_MAX.

fwAuxiliaries [WFS_SIU_VOLUME]

Specifies the value of the Volume Control. The value of Volume Control is defined in an interval from 1 to 1000 where 1 is the lowest volume level and 1000 is the highest volume level. The interval is defined in logarithmic steps, e.g. a volume control on a radio. Note: The Volume Control field is handled as unsigned short. Interpretation of this value is vendor-specific and therefore it is not possible to guarantee a consistent actual volume level across different vendor hardware.

Value	Meaning
WFS_SIU_NOT_AVAILABLE	The status is not available.
1,, 1000	The volume level. This field is handled as an
	unsigned short.

fwAuxiliaries [WFS_SIU_UPS]

Specifies the state of the Uninterruptible Power Supply device as WFS_SIU_NOT_AVAILABLE or as a combination of the following flags of type B:

Value	Meaning	Туре
WFS_SIU_NOT_AVAILABLE	The status is not available.	А
WFS_SIU_AVAILABLE	The UPS is available.	В
WFS_SIU_LOW	The charge level of the UPS is low.	В
WFS_SIU_ENGAGED	The UPS is engaged.	В
WFS_SIU_POWERING	The UPS is powering the system.	В
	The main power supply is off.	
WFS_SIU_RECOVERED	The UPS was engaged when the main power went off.	В

fwAuxiliaries[WFS_SIU_REMOTE_STATUS_MONITOR]

Specifies the state of the Remote Status Monitor device (which uses LEDs for displaying the status of the system). Possible states are WFS_SIU_NOT_AVAILABLE or a combination of one of each flag of type B, C and D:

Value	Meaning	Туре
WFS_SIU_NOT_AVAILABLE	The status is not available.	А
WFS_SIU_GREEN_LED_ON	The green LED is on.	В
WFS_SIU_GREEN_LED_OFF	The green LED is off.	В
WFS_SIU_AMBER_LED_ON	The amber LED is on.	С
WFS_SIU_AMBER_LED_OFF	The amber LED is off.	С
WFS_SIU_RED_LED_ON	The red LED is on.	D
WFS_SIU_RED_LED_OFF	The red LED is off.	D

fwAuxiliaries[WFS_SIU_AUDIBLE_ALARM]

Species the state of the Audible Alarm device as one of the following flags:

Value	Meaning
WFS_SIU_NOT_AVAILABLE	The status is not available.
WFS_SIU_OFF	The Alarm is turned off.
WFS_SIU_ON	The Alarm is turned on.

fwAuxiliaries [WFS_SIU_ENHANCEDAUDIOCONTROL]

Specifies the state of the Enhanced Audio Controller. The Enhanced Audio Controller controls how private and public audio are broadcast when the headset is inserted into/removed from the audio jack and when the handset is off-hook/on-hook. In the following, Privacy Device is used to refer to either the headset or handset. The Enhanced Audio Controller state is specified as one of the following flags:

Value	Meaning
WFS_SIU_NOT_AVAILABLE	The status is not available.
WFS_SIU_PUBLICAUDIO_MANUAL	The Enhanced Audio Controller is in manual mode and is in the public state (i.e. audio will be played through speakers). Activating a Privacy Device (headset connected/handset off-hook) will have no impact, i.e. Output will remain through the speakers & no audio will be directed to the Privacy Device.
WFS_SIU_PUBLICAUDIO_AUTO	The Enhanced Audio Controller is in auto mode and is in the public state (i.e. audio will be played through speakers). When a Privacy Device is activated, the device will go to the private state.
WFS_SIU_PUBLICAUDIO_SEMI_AUTO	The Enhanced Audio Controller is in semi- auto mode and is in the public state (i.e. audio will be played through speakers). When a Privacy Device is activated, the device will go to the private state.

WFS_SIU_PRIVATEAUDIO_MANUAL	The Enhanced Audio Controller is in manual mode and is in the private state (i.e. audio
	will be played only through a connected
	Privacy Device). In private mode, no audio is
	transmitted through the speakers.
WFS_SIU_PRIVATEAUDIO_AUTO	The Enhanced Audio Controller is in auto
	mode and is in the private state (i.e. audio
	will be played only through a connected
	Privacy Device). In private mode, no audio is
	transmitted through the speakers. When a
	Privacy Device is deactivated (headset
	disconnected/handset on-hook), the device
	will go to the public state.
WFS_SIU_PRIVATEAUDIO_SEMI_AUTO	The Enhanced Audio Controller is in semi-
	auto mode and is in the private state (i.e.
	audio will be played only through a
	connected Privacy Device). In private mode,
	no audio is transmitted through the speakers.
	When a Privacy Device is deactivated, the
	device will remain in the private state.
vCuidLights []	

fwGuidLights [...]

Specifies the state of the Guidance Light Indicators. A number of guidance light types are defined below. Vendor specific guidance lights are defined starting from the end of the array. The maximum guidance light index is WFS_SIU_GUIDLIGHTS_MAX. All member elements in this array are specified as one of the following flags. Interpretation of this value is vendor-specific and therefore it is not possible to guarantee a consistent actual flash rate across different vendor hardware.

Value	Meaning
WFS_SIU_NOT_AVAILABLE	The status is not available.
WFS_SIU_OFF	The light is turned off.
WFS_SIU_SLOW_FLASH	The light is blinking slowly.
WFS_SIU_MEDIUM_FLASH	The light is blinking medium frequency.
WFS_SIU_QUICK_FLASH	The light is blinking quickly.
WFS_SIU_CONTINUOUS	The light is turned on continuous (steady).

fwGuidLights [WFS SIU CARDUNIT] Specifies the state of the Guidance Light Indicator on the Card Unit (IDC).

fwGuidLights [WFS_SIU_PINPAD] Specifies the state of the Guidance Light Indicator on the PIN pad unit.

fwGuidLights [WFS SIU NOTESDISPENSER] Specifies the state of the Guidance Light Indicator on the note dispenser unit.

fwGuidLights [WFS_SIU_COINDISPENSER] Specifies the state of the Guidance Light Indicator on the coin dispenser unit.

fwGuidLights [WFS SIU RECEIPTPRINTER] Specifies the state of the Guidance Light Indicator on the receipt printer unit.

fwGuidLights [WFS_SIU_PASSBOOKPRINTER] Specifies the state of the Guidance Light Indicator on the passbook printer unit.

fwGuidLights [WFS SIU ENVDEPOSITORY] Specifies the state of the Guidance Light Indicator on the envelope depository unit.

fwGuidLights [WFS_SIU_CHEQUEUNIT] Specifies the state of the Guidance Light Indicator on the cheque processing unit.

fwGuidLights [WFS SIU BILLACCEPTOR] Specifies the state of the Guidance Light Indicator on the bill acceptor unit.

fwGuidLights [WFS_SIU_ENVDISPENSER] Specifies the state of the Guidance Light Indicator on the envelope dispenser unit.

CWA 16374-10:2011 (E)

fwGuidLights [WFS_SIU_DOCUMENTPRINTER] Specifies the state of the Guidance Light Indicator on the document printer.

fwGuidLights [WFS_SIU_COINACCEPTOR] Specifies the state of the Guidance Light Indicator on the coin acceptor.

fwGuidLights [*WFS_SIU_SCANNER*] Specifies the state of the Guidance Light Indicator on the scanner unit.

lpszExtra

Pointer to a list of vendor-specific, or any other extended, information. The information is returned as a series of *"key=value"* strings so that it is easily extensible by Service Providers. Each string is null-terminated, with the final string terminating with two null characters. An empty list may be indicated by either a NULL pointer or a pointer to two consecutive null characters.

usPowerSaveRecoveryTime

Specifies the actual number of seconds required by the device to resume its normal operational state from the current power saving mode. This value is zero if either the power saving mode has not been activated or no power save control is supported.

wAntiFraudModule

Specifies the state of the anti-fraud module as one of the following values:

Value	Meaning
WFS_SIU_AFMNOTSUPP	No anti-fraud module is available.
WFS_SIU_AFMOK	Anti-fraud module is in a good state and no
	foreign device is detected.
WFS_SIU_AFMINOP	Anti-fraud module is inoperable.
WFS_SIU_AFMDEVICEDETECTED	Anti-fraud module detected the presence of a
	foreign device.
WFS_SIU_AFMUNKNOWN	The state of the anti-fraud module cannot be
	determined.

Error Codes Only the generic error codes defined in [Ref. 1] can be generated by this command.

Comments Applications which require or expect specific information to be present in the *lpszExtra* parameter may not be device or vendor-independent.

In the case where the value to be reported in a status field cannot be determined because of a communications failure, then the status for that field will be reported as WFS_SIU_NOT_AVAILABLE. *fwDevice* will report WFS_SIU_DEVONLINE so long as at least one status field can be reported.

4.2 WFS_INF_SIU_CAPABILITIES

Description This command is used to retrieve the capabilities of the Sensors and Indicators Unit.

Input Param None.

Output Param LPWFSSIUCAPS lpCaps;

```
typedef struct _wfs_siu_caps
     WORD
                     wClass;
     WORD
                     fwType;
     WORD
                      fwSensors [WFS_SIU_SENSORS_SIZE];
     WORD
                     fwDoors [WFS SIU DOORS SIZE];
     WORD
                      fwIndicators [WFS_SIU_INDICATORS_SIZE];
     WORD
                      fwAuxiliaries [WFS_SIU_AUXILIARIES_SIZE];
     WORD
                      fwGuidLights [WFS_SIU_GUIDLIGHTS_SIZE];
     LPSTR
                      lpszExtra;
     BOOL
                     bPowerSaveControl;
     WORD
                      fwAutoStartupMode;
     BOOL
                     bAntiFraudModule;
     } WFSSIUCAPS, *LPWFSSIUCAPS;
```

wClass

Specifies the logical service class as WFS_SERVICE_CLASS_SIU.

fwType

Specifies the type of sensors and indicators supported by this device as a combination of the following flags:

Value	Meaning
WFS_SIU_SENSORS	The device supports input sensors.
WFS_SIU_DOORS	The device support door sensors.
WFS_SIU_INDICATORS	The device supports indicators.
WFS_SIU_AUXILIARIES	The device supports auxiliary indicators.
WFS_SIU_GUIDLIGHTS	The device supports guidance lights.

fwSensors [...]

Specifies which sensors are available, and if so, which states they can take. A number of sensor types are defined below. Vendor specific sensors are defined starting from the end of the array. The maximum sensor index is WFS_SIU_SENSORS_MAX.

fwSensors [WFS_SIU_OPERATORSWITCH]

Specifies whether the Operator Switch is available, and if so, which states it can take. Specified as WFS_SIU_NOT_AVAILABLE or as a combination of the following flags of type B:

Value	Meaning	Туре
WFS_SIU_NOT_AVAILABLE	There is no Operator Switch available.	А
WFS_SIU_RUN	The switch can be set in Run mode.	В
WFS_SIU_MAINTENANCE	The switch can be set in Maintenance mode.	В
WFS_SIU_SUPERVISOR	The switch can be set in Supervisors mode.	В

fwSensors [WFS_SIU_TAMPER]

Specifies whether the Tamper Sensor for the terminal is available. Specified as one of the following flags:

Value	Meaning
WFS_SIU_NOT_AVAILABLE	There is no Tamper Sensor available.
WFS_SIU_AVAILABLE	The Tamper Sensor is available.

fwSensors [WFS_SIU_INTTAMPER]

Specifies whether the Internal Tamper Sensor for internal alarm is available. Specified as one of the following flags:

Value	Meaning
WFS_SIU_NOT_AVAILABLE	There is no Internal Tamper Sensor
	available

WFS_SIU_AVAILABLE

available. The Internal Tamper Sensor is available.

fwSensors [WFS_SIU_SEISMIC]

Specifies whether the Seismic Sensor is available. Specified as one of the following flags:

Value	Meaning
WFS_SIU_NOT_AVAILABLE	There is no Seismic Sensor available.
WFS SIU AVAILABLE	The Seismic Sensor is available.

fwSensors [WFS_SIU_HEAT]

Specifies whether the Heat Sensor is available. Specified as one of the following flags:

Value	Meaning
WFS_SIU_NOT_AVAILABLE	There is no Heat Sensor available.
WFS_SIU_AVAILABLE	The Heat Sensor is available.

fwSensors [WFS_SIU_PROXIMITY]

Specifies whether the Proximity Sensor is available. Specified as one of the following flags:

Value	Meaning
WFS_SIU_NOT_AVAILABLE	There is no Proximity Sensor available.
WFS_SIU_AVAILABLE	The Proximity Sensor is available.

fwSensors [WFS_SIU_AMBLIGHT]

Specifies whether the Ambient Light Sensor is available. Specified as one of the following flags:

Value	Meaning
WFS_SIU_NOT_AVAILABLE	There is no Ambient Light Sensor available.
WFS_SIU_AVAILABLE	The Ambient Light Sensor is available.

fwSensors [WFS_SIU_ENHANCEDAUDIO]

Specifies whether the Audio Jack is present, and if so, which modes it supports. Specified as WFS_SIU_NOT_AVAILABLE or as a combination of the following flags of type B:

Value	Meaning	Туре
WFS_SIU_NOT_AVAILABLE	There is no Audio Jack available.	А
WFS_SIU_MANUAL	The Audio Jack is available and	В
	supports manual mode.	
WFS_SIU_AUTO	The Audio Jack is available and	В
	supports auto mode.	
WFS_SIU_SEMI_AUTO	The Audio Jack is available and	В
	supports semi-auto mode.	

fwSensors [WFS_SIU_BOOT_SWITCH]

Specifies whether the Boot Switch is available. Specified as one of the following flags:

Value	Meaning
WFS_SIU_NOT_AVAILABLE	There is no Boot Switch Sensor available.
WFS_SIU_AVAILABLE	The Boot Switch Sensor is available.

fwSensors [WFS_SIU_CONSUMER_DISPLAY]

Specifies whether the Consumer Display Sensor is available. Specified as one of the following flags:

Value	Meaning
WFS_SIU_NOT_AVAILABLE	There is no Consumer Display Sensor
	available.
WFS_SIU_AVAILABLE	The Consumer Display Sensor is available.

fwSensors [WFS_SIU_OPERATOR_CALL_BUTTON]

Specifies whether the Operator Call Button is available. The Operator Call Button does not actually call the operator but just sends a signal to the application. Specified as one of the following flags:

Value	Meaning
WFS_SIU_NOT_AVAILABLE	There is no Operator Call Button available.
WFS_SIU_AVAILABLE	The Operator Call Button is available.

fwSensors [WFS_SIU_HANDSETSENSOR]

Specifies whether the Handset is present, and if so, which modes it supports. Specified as WFS_SIU_NOT_AVAILABLE or as a combination of the following flags of type B:

Value	Meaning	Туре
WFS_SIU_NOT_AVAILABLE	There is no Handset available.	А
WFS_SIU_MANUAL	The Handset is available and it	В
	supports manual mode.	
WFS_SIU_AUTO	The Handset is available and it	В
	supports auto mode.	
WFS_SIU_SEMI_AUTO	The Handset is available and it	В
	supports semi-auto mode.	

fwSensors [WFS_SIU_GENERALINPUTPORT]

Specifies whether the vendor dependent General-Purpose Input Ports are available. Before making use of the General-Purpose Input Ports the vendor should examine if the required functionality is covered in this or other device classes as a vendor independent feature. This value is a bitmap and each bit of this value represents one General-Purpose Input Port. Each bit is specified as one of the following binary values:

Value	Meaning
0	The General-Purpose Input Port is not
	available.
1	The General-Purpose Input Port is available.

The following flags can be used to reference each General-Purpose Input Port.

Value	Meaning
WFS_SIU_GPP1	General-Purpose Input Port 1.
WFS_SIU_GPP2	General-Purpose Input Port 2.
 WFS SIU GPP16	Conoral Durnova Input Port 16
WFS_510_0FF10	General-Purpose Input Port 16.

fwDoors [...]

Specifies which doors are available, and if so, which states they can take. A number of door types are defined below. Vendor specific doors are defined starting from the end of the array. The maximum door index is WFS_SIU_DOORS_MAX.

fwDoors [WFS_SIU_CABINET]

Specifies whether at least one Cabinet Doors is available, and if so, which states they can take. Specified as WFS_SIU_NOT_AVAILABLE or as a combination of the following flags of type B:

Value	Meaning	Туре
WFS_SIU_NOT_AVAILABLE	There is no Cabinet Door available.	А
WFS_SIU_CLOSED	At least one of the Cabinet Doors can detect a closed state.	В
WFS_SIU_OPEN	At least one of the Cabinet Doors can detect an open state.	В
WFS_SIU_LOCKED	At least one of the Cabinet Doors can be locked.	В
WFS_SIU_BOLTED	At least one of the Cabinet Doors can be bolted.	В

fwDoors [WFS_SIU_SAFE]

Specifies whether the Safe Doors are available, and if so, which states they can take. Specified as WFS_SIU_NOT_AVAILABLE or as a combination of the following flags of type B:

Value	Meaning	Туре
WFS_SIU_NOT_AVAILABLE	There is no Safe Door available.	А
WFS_SIU_CLOSED	The Safe Doors can be closed.	В

WFS_SIU_OPEN	The Safe Doors can be open.	В
WFS_SIU_LOCKED	The Safe Doors can be locked.	В
WFS_SIU_BOLTED	The Safe Doors can be bolted.	В

fwDoors [WFS_SIU_VANDALSHIELD]

Specifies whether the Vandal Shield is available, and if so, which states it can take. Specified as WFS_SIU_NOT_AVAILABLE or as a combination of the following flags of type B:

fwDoors [WFS_SIU_CABINET_FRONT]

Specifies whether at least one Front Cabinet Door is available, and if so, which states they can take (the overall capability for all cabinet doors is available through the capability for WFS_SIU_CABINET). The front is defined as the side facing the customer/consumer. Specified as WFS_SIU_NOT_AVAILABLE or as a combination of the following flags of type B:

Value	Meaning	Туре
WFS_SIU_NOT_AVAILABLE	There is no Front Cabinet Door available.	А
WFS_SIU_CLOSED	At least one of the Front Cabinet Doors can detect a closed state.	В
WFS_SIU_OPEN	At least one of the Front Cabinet Doors can detect an open state.	В
WFS_SIU_LOCKED	At least one of the Front Cabinet Doors can be locked.	В
WFS_SIU_BOLTED	At least one of the Front Cabinet Doors can be bolted.	В

fwDoors [WFS_SIU_CABINET_REAR]

Specifies whether at least one Rear Cabinet Door is available, and if so, which states they can take (the overall capability for all cabinet doors is available through the capability for WFS_SIU_CABINET). The rear is defined as the side opposite the side facing the customer/consumer. Specified as WFS_SIU_NOT_AVAILABLE or as a combination of the following flags of type B:

Value	Meaning	Туре
WFS_SIU_NOT_AVAILABLE	There is no Rear Cabinet Door available.	А
WFS_SIU_CLOSED	At least one of the Rear Cabinet Doors can detect a closed state.	В
WFS_SIU_OPEN	At least one of the Rear Cabinet Doors can detect an open state.	В
WFS_SIU_LOCKED	At least one of the Rear Cabinet Doors can be locked.	В
WFS_SIU_BOLTED	At least one of the Rear Cabinet Doors can be bolted.	В

fwDoors [WFS_SIU_CABINET_LEFT]

Specifies whether at least one Left Cabinet Door is available, and if so, which states they can take (the overall capability for all cabinet doors is available through the capability for WFS_SIU_CABINET). The left is defined as the side to the left as seen by the customer/consumer. Specified as WFS_SIU_NOT_AVAILABLE or as a combination of the following flags of type B:

Value	Meaning	Туре
WFS_SIU_NOT_AVAILABLE	There is no Left Cabinet Door available.	А
WFS_SIU_CLOSED	At least one of the Left Cabinet Doors can detect a closed state.	В
WFS_SIU_OPEN	At least one of the Left Cabinet Doors can detect an open state.	В
WFS_SIU_LOCKED	At least one of the Left Cabinet Doors can be locked.	В
WFS_SIU_BOLTED	At least one of the Left Cabinet Doors can be bolted.	В

fwDoors [WFS_SIU_CABINET_RIGHT]

Specifies whether at least one Right Cabinet Door is available, and if so, which states they can take (the overall capability for all cabinet doors is available through the capability for WFS_SIU_CABINET). The right is defined as the side to the right as seen by the customer/consumer. Specified as WFS_SIU_NOT_AVAILABLE or as a combination of the following flags of type B:

Value	Meaning	Туре
WFS_SIU_NOT_AVAILABLE	There is no Right Cabinet Door available.	А
WFS_SIU_CLOSED	At least one of the Right Cabinet Doors can detect a closed state.	В
WFS_SIU_OPEN	At least one of the Right Cabinet Doors can detect an open state.	В
WFS_SIU_LOCKED	At least one of the Right Cabinet Doors can be locked.	В
WFS_SIU_BOLTED	At least one of the Right Cabinet Doors can be bolted.	В

fwIndicators [...]

Specifies which indicators are available, and if so, which states they can take. A number of indicator types are defined below. Vendor specific indicators are defined starting from the end of the array. The maximum indicator index is WFS_SIU_INDICATORS_MAX.

fwIndicators [WFS_SIU_OPENCLOSE]

Specifies whether the Open/Closed Indicator is available. Specified as one of the following flags:

Value	Meaning
WFS_SIU_NOT_AVAILABLE	There is no Open/Closed Indicator available.
WFS_SIU_AVAILABLE	The Open/Closed Indicator is available.

fwIndicators [WFS_SIU_FASCIALIGHT]

Specifies whether the Fascia Light is available. Specified as one of the following flags:

Value	Meaning
WFS_SIU_NOT_AVAILABLE	There is no Fascia Light available.
WFS_SIU_AVAILABLE	The Fascia Light is available.

fwIndicators [WFS_SIU_AUDIO]

Specifies whether the Audio Indicator device is available. Specified as one of the following flags:

Value	Meaning
WFS_SIU_NOT_AVAILABLE	There is no Audio Indicator available.
WFS_SIU_AVAILABLE	The Audio Indicator is available.

fwIndicators [WFS_SIU_HEATING]

Specifies whether the internal Heating device is available. Specified as one of the following flags:

Value	Meaning
WFS_SIU_NOT_AVAILABLE	There is no Heating device available.
WFS_SIU_AVAILABLE	The Heating device is available.

fwIndicators [WFS_SIU_CONSUMER_DISPLAY_BACKLIGHT]

Specifies whether the Consumer Display Backlight is available. Specified as one of the following flags:

Value	Meaning
WFS_SIU_NOT_AVAILABLE	There is no Consumer Display Backlight
	device available or it is not controllable by
	the application.
WFS_SIU_AVAILABLE	The Consumer Display Backlight device is
	available and is controllable by the
	application.

fwIndicators [WFS_SIU_SIGNAGEDISPLAY]

Specifies whether the Signage Display is available. Specified as one of the following flags:

Value	Meaning
WFS_SIU_NOT_AVAILABLE	There is no Signage Display available.
WFS_SIU_AVAILABLE	The Signage Display is available.

fwIndicators [WFS SIU TRANSINDICATOR]

Specifies whether the Transaction Indicators are available as a bitmap. Each bit of this value represents one Transaction Indicator and is specified as one of the following binary values:

Value	Meaning
0	The Transaction Indicator is not available.
1	The Transaction Indicator is available.

The following flags can be used to reference each Transaction Indicator.

Value	Meaning
WFS_SIU_LAMP1 WFS_SIU_LAMP2	Transaction Indicator 1. Transaction Indicator 2.
 WFS_SIU_LAMP16	Transaction Indicator 16.

fwIndicators [WFS_SIU_GENERALOUTPUTPORT]

Specifies whether the vendor dependent General-Purpose Output Ports are available. Before making use of the General-Purpose Output Ports the vendor should examine if the required functionality is covered in this or other device classes as a vendor independent feature. This value is a bitmap and each bit of this value represents one General-Purpose Output Port. Each bit is specified as one of the following binary values:

Value	Meaning
0	The General-Purpose Output Port is not
	available.
1	The General-Purpose Output Port is
	available.

The following flags can be used to reference each General-Purpose Output Port.

Value	Meaning
WFS_SIU_GPP1 WFS_SIU_GPP2	General-Purpose Output Port 1. General-Purpose Output Port 2.
 WFS_SIU_GPP16	General-Purpose Output Port 16.

fwAuxiliaries [...]

Value

Specifies which auxiliaries are available, and if so, which states they can take. A number of auxiliary indicator types are defined below. Vendor specific auxiliaries are defined starting from the end of the array. The maximum auxiliary index is WFS_SIU_AUXILIARIES_MAX.

fwAuxiliaries [WFS_SIU_VOLUME]

Specifies whether the Volume Control is available, and if so, the increment/decrement value recommended by the vendor.

Meaning WFS SIU NOT AVAILABLE

There is no Volume Control available.

1, ..., 1000

The recommended increment/decrement value for the Volume Control.

fwAuxiliaries [WFS_SIU_UPS]

Specifies whether the UPS device is available, and if so, which states it can take. Specified as WFS_SIU_NOT_AVAILABLE or as a combination of the following flags of type B:

Value	Meaning	Туре
WFS_SIU_NOT_AVAILABLE	There is no UPS available.	А
WFS_SIU_AVAILABLE	The UPS is available.	В
WFS_SIU_LOW	The UPS can indicate that its	В
	charge level is low.	_
WFS_SIU_ENGAGED	The UPS can be engaged and	В
	disengaged by the application.	
WFS_SIU_POWERING	The UPS can indicate that it is	В
	powering the system while the	
	main power supply is off.	
WFS_SIU_RECOVERED	The UPS can indicate that it was	В
	engaged when the main power	
	went off.	

fwAuxiliaries [WFS_SIU_REMOTE_STATUS_MONITOR]

Specifies whether the Remote Status Monitor device is available. The Remote Status Monitor device uses LEDs for displaying the status of the system. Specified as one of the following flags:

Value	Meaning
WFS_SIU_NOT_AVAILABLE	There is no Remote Status Monitor device available.
WFS_SIU_AVAILABLE	The Remote Status Monitor device is available.

fwAuxiliaries [WFS_SIU_AUDIBLE_ALARM]

Specifies whether the Audible Alarm device is available. Specified as one of the following flags:

Value	Meaning
WFS_SIU_NOT_AVAILABLE	There is no Audible Alarm device available.
WFS_SIU_AVAILABLE	The Audible Alarm device is available.

fwAuxiliaries [WFS_SIU_ENHANCEDAUDIOCONTROL]

Specifies whether the Enhanced Audio Controller is available, and if so, which modes it supports. The Enhanced Audio Controller controls how private and public audio are broadcast when the headset is inserted into/removed from the audio jack and when the handset is off-hook/on-hook. In the following Privacy Device is used to refer to either the headset or handset. The modes it supports are specified as WFS_SIU_NOT_AVAILABLE or as a combination of the following flags of type B:

Value	Meaning	Туре
WFS_SIU_NOT_AVAILABLE	There is no Enhanced Audio	А
	Controller available.	
WFS_SIU_HEADSET_DETECTION	The Enhanced Audio Controller	В
	is available and supports Privacy	
	Device activation/deactivation.	
	The device is able to report events	5
	to indicate Privacy Device	
	activation/deactivation.	
WFS_SIU_MODE_CONTROLLABLE	The Enhanced Audio Controller	В
	is available and supports	
	application control of the	
	Privacy Device mode via the	
	WFS_CMD_SIU_SET_PORTS a	nd
	WFS_CMD_SIU_SET_AUXILIA	ARY
	command.	

fwGuidLights [...]

Specifies which Guidance Light Indicators are available. A number of guidance light types are defined below. Vendor specific guidance lights are defined starting from the end of the array. The maximum guidance light index is WFS_SIU_GUIDLIGHTS_MAX. The elements of this array are specified as one of the following flags:

Value	Meaning
WFS_SIU_NOT_AVAILABLE	There is no Guidance Light Indicator
	available at this position or the device
	controls the light.
WFS_SIU_AVAILABLE	A Guidance Light Indicator is available at
	this position.

fwGuidLights [WFS_SIU_CARDUNIT]

Specifies whether the Guidance Light Indicator on the Card Unit (IDC) is available.

fwGuidLights [WFS_SIU_PINPAD]

Specifies whether the Guidance Light Indicator on the PIN pad unit is available.

fwGuidLights [*WFS_SIU_NOTESDISPENSER*] Specifies whether the Guidance Light Indicator on the note dispenser unit is available.

fwGuidLights [*WFS_SIU_COINDISPENSER*] Specifies whether the Guidance Light Indicator on the coin dispenser unit is available.

fwGuidLights [WFS_SIU_RECEIPTPRINTER] Specifies whether the Guidance Light Indicator on the receipt printer unit is available.

fwGuidLights [*WFS_SIU_PASSBOOKPRINTER*] Specifies whether the Guidance Light Indicator on the passbook printer unit is available.

fwGuidLights [WFS_SIU_ENVDEPOSITORY] Specifies whether the Guidance Light Indicator on the envelope depository unit is available.

fwGuidLights [*WFS_SIU_CHEQUEUNIT*] Specifies whether the Guidance Light Indicator on the cheque processing unit is available.

fwGuidLights [WFS_SIU_BILLACCEPTOR] Specifies whether the Guidance Light Indicator on the bill acceptor unit is available.

fwGuidLights [WFS_SIU_ENVDISPENSER] Specifies whether the Guidance Light Indicator on the envelope dispenser unit is available.

fwGuidLights [WFS_SIU_DOCUMENTPRINTER] Specifies whether the Guidance Light Indicator on the document printer is available.

fwGuidLights [*WFS_SIU_COINACCEPTOR*] Specifies whether the Guidance Light Indicator on the coin acceptor is available.

fwGuidLights [*WFS_SIU_SCANNER*] Specifies whether the Guidance Light Indicator on the scanner unit is available.

lpszExtra

Pointer to a list of vendor-specific, or any other extended, information. The information is returned as a series of *"key=value"* strings so that it is easily extensible by Service Providers. Each string is null-terminated, with the final string terminating with two null characters. An empty list may be indicated by either a NULL pointer or a pointer to two consecutive null characters.

bPowerSaveControl

Specifies whether power saving control is available. This can either be TRUE if available or FALSE if not available.

fwAutoStartupMode

Specifies which mode of the auto start-up control is supported. Specified as WFS_SIU_NOT_AVAILABLE or as a combination of the following flags of type B:

Value	Meaning	Туре
WFS_SIU_NOT_AVAILABLE	There is no auto start-up control	А
	available.	

WFS_SIU_AUTOSTARTUP_SPECIFIC	The device supports one-time auto start-up on a specific date at a specific time.	В
WFS_SIU_AUTOSTARTUP_DAILY	The device supports auto start-up every day at a specific time.	В
WFS_SIU_AUTOSTARTUP_WEEKLY	The device supports auto start-up at a specified time on a specific day of every week.	В

bAntiFraudModule

Specifies whether the anti-fraud module is available. This can either be TRUE if available or FALSE if not available.

Error Codes Only the generic error codes defined in [Ref. 1] can be generated by this command.

Comments Applications which require or expect specific information to be present in the *lpszExtra* parameter may not be device or vendor-independent.

4.3 WFS_INF_SIU_GET_AUTOSTARTUP_TIME

Description This command is used to retrieve the availability of the auto start-up time function as well as the current configuration of the auto start-up time.

Input Param None.

Output Param LPWFSSIUGETSTARTUPTIME lpGetStartupTime;

typedef struct _wfs	s_siu_get_sta	artup_time
{		
WORD	wMode;	
LPSYSTEMTIME	lpStartTim	ne;
} WFSSIUGETST	ARTUPTIME, *1	LPWFSSIUGETSTARTUPTIME;

wMode

Specifies the current auto start-up control mode configured as one of the following flags.

Value	Meaning
WFS_SIU_AUTOSTARTUP_CLEAR	No auto start-up time is configured.
WFS_SIU_AUTOSTARTUP_SPECIFIC	One-time auto start-up at a specific time on a specific date has been configured.
	In the <i>lpStartTime</i> parameter, only <i>wYear</i> ,
	wMonth, wDay, wHour and wMinute are
	relevant. All other field must be ignored.
WFS_SIU_AUTOSTARTUP_DAILY	Auto start-up every day has been configured.
	In the <i>lpStartTime</i> parameter, only <i>wHour</i>
	and <i>wMinute</i> are relevant. All other fields
	must be ignored.
WFS_SIU_AUTOSTARTUP_WEEKLY	Auto start-up at a specified time on a specific
	day of every week has been configured.
	In the <i>lpStartTime</i> parameter, only
	wDayOfWeek, wHour and wMinute are
	relevant. All other fields must be ignored.

lpStartTime

Specifies the current auto start-up time configuration.

Win32 SYSTEMTIME structure:

wYear

Specifies the year. The value should be ignored if it is not relevant to the *wMode* value.

wMonth

Specifies the month. The value should be ignored if it is not relevant to the *wMode* value.

wDayOfWeek

Specifies the day of the week, in values from 0 (Sunday) to 6 (Saturday). The value should be ignored if it is not relevant to the *wMode* value.

wDay

Specifies the day of the month. The value should be ignored if it is not relevant to the *wMode* value.

wHour

Specifies the hour. The value should be ignored if it is not relevant to the wMode value.

wMinute

Specifies the minute. The value should be ignored if it is not relevant to the *wMode* value.

wSecond

This field is not used and will be zero.

wMilliseconds This field is not used and will be zero.

Error Codes Only the generic error codes defined in [Ref. 1] can be generated by this command.

Events None.

Comments None.

5. Execute Commands

5.1 WFS_CMD_SIU_ENABLE_EVENTS

Description This command is used to enable or disable events from the Sensors and Indicators Unit. The default condition is that all events are disabled.

Input Param LPWFSSIUENABLE lpEnable;

typedef struct _wfs_siu_enable
{

ι	
WORD	<pre>fwSensors [WFS_SIU_SENSORS_SIZE];</pre>
WORD	<pre>fwDoors [WFS_SIU_DOORS_SIZE];</pre>
WORD	<pre>fwIndicators [WFS_SIU_INDICATORS_SIZE];</pre>
WORD	<pre>fwAuxiliaries [WFS_SIU_AUXILIARIES_SIZE];</pre>
WORD	<pre>fwGuidLights [WFS_SIU_GUIDLIGHTS_SIZE];</pre>
LPSTR	lpszExtra;
<pre>} WFSSIUENABLE,</pre>	*LPWFSSIUENABLE;

fwSensors [...]

Specifies which of the sensors that should report changes. A number of sensor types are defined below. Vendor specific sensors are defined starting from the end of the array. The maximum sensor index is WFS_SIU_SENSORS_MAX.

fwSensors [WFS_SIU_OPERATORSWITCH]

Specifies whether the Operator Switch should report whenever the switch changes the operating mode. Specified as one of the following flags:

Value	Meaning
WFS_SIU_NO_CHANGE	Do not change the current reporting status.
WFS_SIU_ENABLE_EVENT	The Operators Switch should report whenever it changes mode from Run to
	Maintenance or Supervisor mode or vice
WFS_SIU_DISABLE_EVENT	versa. The Operators Switch should not report any changes of it operating mode.

fwSensors [WFS_SIU_TAMPER]

Specifies whether the Tamper Sensor should report whenever someone tampers with the terminal. Specified as one of the following flags:

Value	Meaning
WFS_SIU_NO_CHANGE	Do not change the current reporting status.
WFS_SIU_ENABLE_EVENT	The Tamper Sensor should report whenever
	it detects any tampering attempt.
WFS_SIU_DISABLE_EVENT	The Tamper Sensor should not report any
	changes of its status.

fwSensors [WFS_SIU_INTTAMPER]

Specifies whether the Internal Tamper Sensor should report whenever someone tampers with the internal alarm. Specified as one of the following flags:

Value	Meaning
WFS_SIU_NO_CHANGE	Do not change the current reporting status.
WFS_SIU_ENABLE_EVENT	The Internal Tamper Sensor should report
	whenever it detects any tampering attempt.
WFS_SIU_DISABLE_EVENT	The Internal Tamper Sensor should not
	report any changes of its status.

fwSensors [WFS_SIU_SEISMIC]

Specifies whether the Seismic Sensor should report whenever any seismic activity is detected. Specified as one of the following flags:

ValueMeaningWFS_SIU_NO_CHANGEDo not change the current reporting status.

WFS_SIU_ENABLE_EVENT

WFS_SIU_DISABLE_EVENT

The Seismic Sensor should report whenever it detects any seismic activity. The Seismic Sensor should not report any changes of its status.

fwSensors [WFS_SIU_HEAT]

Specifies whether the Heat Sensor should report whenever any excessive heat is detected. Specified as one of the following flags:

Value	Meaning
WFS_SIU_NO_CHANGE	Do not change the current reporting status.
WFS_SIU_ENABLE_EVENT	The Heat Sensor should report whenever it
	detects any excessive heat.
WFS_SIU_DISABLE_EVENT	The Heat Sensor should not report any
	changes of its status.

fwSensors [WFS_SIU_PROXIMITY]

Specifies whether the Proximity Sensor should report whenever any movement is detected close to the terminal. Specified as one of the following flags:

Value	Meaning
WFS_SIU_NO_CHANGE	Do not change the current reporting status.
WFS_SIU_ENABLE_EVENT	The Proximity Sensor should report
	whenever it detects any movement.
WFS_SIU_DISABLE_EVENT	The Proximity Sensor should not report any
	changes of its status.

fwSensors [WFS_SIU_AMBLIGHT]

Specifies whether the Ambient Light Sensor should report whenever it detects changes in the ambient light. Specified as one of the following flags:

Value	Meaning
WFS_SIU_NO_CHANGE	Do not change the current reporting status.
WFS_SIU_ENABLE_EVENT	The Ambient Light Sensor should report
	whenever it detects a change.
WFS_SIU_DISABLE_EVENT	The Ambient Light Sensor should not report
	any change.

fwSensors [WFS_SIU_ENHANCEDAUDIO]

Specifies whether the Audio Jack should report whenever it detects changes in the audio jack. Specified as one of the following flags:

Value	Meaning
WFS_SIU_NO_CHANGE	Do not change the current reporting status.
WFS_SIU_ENABLE_EVENT	The Audio Jack should report whenever it
	detects a headset being connected or
	disconnected.
WFS_SIU_DISABLE_EVENT	The Audio Jack should not report any change
	in headset connection state.

fwSensors [WFS_SIU_BOOT_SWITCH]

Specifies whether the Boot Switch should report whenever the delayed effect boot switch is used. Specified as one of the following flags:

Value	Meaning
WFS_SIU_NO_CHANGE	Do not change the current reporting status.
WFS_SIU_ENABLE_EVENT	The Boot Switch should report whenever it
	detects the terminal is going to be rebooted
	or shutdown.
WFS_SIU_DISABLE_EVENT	The Boot Switch should not report any
	changes of its status.

fwSensors [WFS_SIU_CONSUMER_DISPLAY]

Specifies whether the Consumer Display Sensor should report whenever it detects changes to the consumer display. Specified as one of the following flags:

Value	Meaning
WFS_SIU_NO_CHANGE	Do not change the current reporting status.
WFS_SIU_ENABLE_EVENT	The Consumer Display Sensor should report
	whenever it detects any changes of its status.
WFS_SIU_DISABLE_EVENT	The Consumer Display Sensor should not
	report any changes of its status.

fwSensors [WFS_SIU_OPERATOR_CALL_BUTTON]

Specifies whether the Operator Call Button should report whenever the Operator Call Button is pressed or released. Specified as one of the following flags:

Value	Meaning
WFS_SIU_NO_CHANGE	Do not change the current reporting status.
WFS_SIU_ENABLE_EVENT	The Operator Call Button should report whenever it detects that it is pressed or released.
WFS_SIU_DISABLE_EVENT	The Operator Call Button should not report any changes of its status.

fwSensors [WFS_SIU_HANDSETSENSOR]

Specifies whether the Handset Sensor should report whenever it detects changes of its status. Specified as one of the following flags:

Value	Meaning
WFS_SIU_NO_CHANGE	Do not change the current reporting status.
WFS_SIU_ENABLE_EVENT	The Handset Sensor should report whenever
	the handset is picked up or put down.
WFS_SIU_DISABLE_EVENT	The Handset Sensor should not report any
	changes of its status.

fwSensors [WFS_SIU_GENERALINPUTPORT]

Specifies whether the General-Purpose Input Port should report whenever it detects changes to any one of the General-Purpose Input Ports. Specified as one of the following flags:

Value	Meaning
WFS_SIU_NO_CHANGE	Do not change the current reporting status.
WFS_SIU_ENABLE_EVENT	The General-Purpose Input Port should
	report whenever any General-Purpose Input
	Port is turned on or off.
WFS_SIU_DISABLE_EVENT	The General-Purpose Input Port should not
	report any changes of its status.

fwDoors [...]

Specifies which of the doors should report changes. A number of door types are defined below. Vendor specific doors are defined starting from the end of the array. The maximum door index is WFS_SIU_DOORS_MAX.

fwDoors [WFS_SIU_CABINET]

Specifies whether the Cabinet Doors should report whenever the doors are opened, closed, bolted or locked. Specified as one of the following flags:

Value	Meaning
WFS_SIU_NO_CHANGE	Do not change the current reporting status.
WFS_SIU_ENABLE_EVENT	The Cabinet Doors should report whenever
	the doors are opened, closed, locked or
	bolted.
WFS_SIU_DISABLE_EVENT	The Cabinet Doors sensor should not report
	any changes of the doors status.

fwDoors [WFS_SIU_SAFE]

Specifies whether the Safe Doors should report whenever the doors are opened, closed, bolted or locked. Specified as one of the following flags:

Value	Meaning
WFS_SIU_NO_CHANGE	Do not change the current reporting status.

WFS_SIU_ENABLE_EVENT

WFS_SIU_DISABLE_EVENT

The Safe Doors should report whenever the doors are opened, closed, locked or bolted. The Safe Doors should not report any changes of the doors status.

fwDoors [WFS_SIU_VANDALSHIELD]

Specifies whether the Vandal Shield should report whenever the shield changed position. Specified as one of the following flags:

Value	Meaning
WFS_SIU_NO_CHANGE	Do not change the current reporting status.
WFS_SIU_ENABLE_EVENT	The Vandal Shield should report whenever
	the doors are opened or closed.
WFS_SIU_DISABLE_EVENT	The Vandal Shield should not report any
	changes of the status.

fwDoors [WFS_SIU_CABINET_FRONT]

Specifies whether the Front Cabinet Doors should report whenever the front doors are opened, closed, bolted or locked. Specified as one of the following flags:

Value	Meaning
WFS_SIU_NO_CHANGE	Do not change the current reporting status.
WFS_SIU_ENABLE_EVENT	The Front Cabinet Doors should report
	whenever the doors are opened, closed,
	locked or bolted.
WFS_SIU_DISABLE_EVENT	The Front Cabinet Doors sensor should not
	report any changes of the doors status.

fwDoors [WFS_SIU_CABINET_REAR]

Specifies whether the Rear Cabinet Doors should report whenever the rear doors are opened, closed, bolted or locked. Specified as one of the following flags:

Value	Meaning
WFS_SIU_NO_CHANGE	Do not change the current reporting status.
WFS_SIU_ENABLE_EVENT	The Rear Cabinet Doors should report whenever the doors are opened, closed, locked or bolted.
WFS_SIU_DISABLE_EVENT	The Rear Cabinet Doors sensor should not report any changes of the doors status.

fwDoors [WFS_SIU_CABINET_LEFT]

Specifies whether the Left Cabinet Doors should report whenever the left doors are opened, closed, bolted or locked. Specified as one of the following flags:

Value	Meaning
WFS_SIU_NO_CHANGE	Do not change the current reporting status.
WFS_SIU_ENABLE_EVENT	The Left Cabinet Doors should report whenever the doors are opened, closed,
	locked or bolted.
WFS_SIU_DISABLE_EVENT	The Left Cabinet Doors sensor should not report any changes of the doors status.

fwDoors [WFS_SIU_CABINET_RIGHT]

Specifies whether the Right Cabinet Doors should report whenever the right doors are opened, closed, bolted or locked. Specified as one of the following flags:

Value	Meaning
WFS_SIU_NO_CHANGE	Do not change the current reporting status.
WFS_SIU_ENABLE_EVENT	The Right Cabinet Doors should report
	whenever the doors are opened, closed,
	locked or bolted.
WFS_SIU_DISABLE_EVENT	The Right Cabinet Doors sensor should not
	report any changes of the doors status.

fwIndicators [...]

Specifies which of the indicators should report changes. A number of indicator types are defined below. Vendor specific indicators are defined starting from the end of the array. The maximum indicator index is WFS_SIU_INDICATORS_MAX.

fwIndicators [WFS_SIU_OPENCLOSE]

Specifies whether the Open/Closed Indicator should report whenever it is turned on (set to open) or turned off (set to closed). Specified as one of the following flags:

Value	Meaning
WFS_SIU_NO_CHANGE	Do not change the current reporting status.
WFS_SIU_ENABLE_EVENT	The Open/Closed Indicator should report
	whenever it is turned on or off.
WFS_SIU_DISABLE_EVENT	The Open/Closed Indicator should not report
	any changes of the indicator.

fwIndicators [WFS_SIU_FASCIALIGHT]

Specifies whether the Fascia Light should report whenever it is turned on or turned off. Specified as one of the following flags:

Value	Meaning
WFS_SIU_NO_CHANGE	Do not change the current reporting status.
WFS_SIU_ENABLE_EVENT	The Fascia Light should report whenever it is turned on or off.
WFS_SIU_DISABLE_EVENT	The Fascia Light should not report any changes.

fwIndicators [WFS_SIU_AUDIO]

Specifies whether the Audio Indicator should report whenever it is turned on or turned off. Specified as one of the following flags:

Value	Meaning
WFS_SIU_NO_CHANGE	Do not change the current reporting status.
WFS_SIU_ENABLE_EVENT	The Audio Indicator should report whenever
	it is turned on or off.
WFS_SIU_DISABLE_EVENT	The Audio Indicator should not report any
	changes.

fwIndicators [WFS_SIU_HEATING]

Specifies whether the Heating device should report whenever it is turned on or turned off. Specified as one of the following flags:

Value	Meaning
WFS_SIU_NO_CHANGE	Do not change the current reporting status.
WFS_SIU_ENABLE_EVENT	The Heating device should report whenever
	it is turned on or off.
WFS_SIU_DISABLE_EVENT	The Heating device should not report any
	changes.

fwIndicators [WFS_SIU_CONSUMER_DISPLAY_BACKLIGHT]

Specifies whether the Consumer Display Backlight should report whenever it is turned on or turned off. Specified as one of the following flags:

Value	Meaning
WFS_SIU_NO_CHANGE	Do not change the current reporting status.
WFS_SIU_ENABLE_EVENT	The Consumer Display Backlight should
	report whenever it is turned on or off.
WFS_SIU_DISABLE_EVENT	The Consumer Display Backlight should not
	report any changes.

fwIndicators [WFS_SIU_SIGNAGEDISPLAY]

Specifies whether the Signage Display should report whenever it is turned on or turned off. Specified as one of the following flags:

Value	Meaning
WFS_SIU_NO_CHANGE	Do not change the current reporting status.

WFS_SIU_ENABLE_EVENT

WFS_SIU_DISABLE_EVENT

The Signage Display should report whenever it is turned on or off. The Signage Display should not report any changes.

fwIndicators [WFS_SIU_TRANSINDICATOR]

Specifies whether the Transaction Indicators should report whenever any one of them is turned on or turned off. Specified as one of the following flags:

Value	Meaning
WFS_SIU_NO_CHANGE	Do not change the current reporting status.
WFS_SIU_ENABLE_EVENT	The Transaction Indicators should report
	whenever any Transaction Indicator is turned
	on or off.
WFS_SIU_DISABLE_EVENT	The Transaction Indicators should not report
	any changes.

fwIndicators [WFS_SIU_GENERALOUTPUTPORT]

Specifies whether the General-Purpose Output Ports should report whenever any one of them is turned on or turned off. Specified as one of the following flags:

Value	Meaning
WFS_SIU_NO_CHANGE	Do not change the current reporting status.
WFS_SIU_ENABLE_EVENT	The General-Purpose Output Ports should
	report whenever any General-Purpose Output
	Port is turned on or off.
WFS_SIU_DISABLE_EVENT	The General-Purpose Output Ports should
	not report any changes.

fwAuxiliaries [...]

Specifies which of the auxiliary indicators should report changes. A number of auxiliary indicator types are defined below. Vendor specific indicators are defined starting from the end of the array. The maximum indicator index is WFS_SIU_AUXILIARIES_MAX.

fwAuxiliaries[*WFS_SIU_VOLUME*]

Specifies whether the Volume Control device should report whenever it is changed. Specified as one of the following flags:

Value	Meaning
WFS_SIU_NO_CHANGE	Do not change the current reporting status.
WFS_SIU_ENABLE_EVENT	The Volume Control device should report
	whenever it is changed.
WFS_SIU_DISABLE_EVENT	The Volume Control device should not
	report any changes.

fwAuxiliaries[*WFS_SIU_UPS*]

Specifies whether the UPS device should report whenever it is changed. Specified as one of the following flags:

Value	Meaning
WFS_SIU_NO_CHANGE	Do not change the current reporting status.
WFS_SIU_ENABLE_EVENT	The UPS device should report whenever it is changed.
WFS_SIU_DISABLE_EVENT	The UPS device should not report any changes.

fwAuxiliaries[WFS_SIU_REMOTE_STATUS_MONITOR]

Specifies whether the Remote Status Monitor device should report whenever it is changed. Specified as one of the following flags:

Value	Meaning
WFS_SIU_NO_CHANGE	Do not change the current reporting status.
WFS_SIU_ENABLE_EVENT	The Remote Status Monitor device should
	report whenever it is changed.

WFS_SIU_DISABLE_EVENT

The Remote Status Monitor device should not report any changes.

fwAuxiliaries[WFS_SIU_AUDIBLE_ALARM]

Specifies whether the Audible Alarm device should report whenever it is changed. Specified as one of the following flags:

Value	Meaning
WFS_SIU_NO_CHANGE	Do not change the current reporting status.
WFS_SIU_ENABLE_EVENT	The Audible Alarm device should report
	whenever it is changed.
WFS_SIU_DISABLE_EVENT	The Audible Alarm device should not report
	any changes.

fwAuxiliaries [WFS_SIU_ENHANCEDAUDIOCONTROL]

Specifies whether the Enhanced Audio Controller should report whenever it changes status (assuming the device is capable of generating events). Specified as one of the following flags:

Value	Meaning
WFS_SIU_NO_CHANGE	Do not change the current reporting status.
WFS_SIU_ENABLE_EVENT	The Enhanced Audio Controller should
	report whenever it is changed.
WFS_SIU_DISABLE_EVENT	The Enhanced Audio Controller device
	should not report any changes.

fwGuidLights [...]

Specifies which of the Guidance Light Indicators should report whenever any of them changes its state. Specified as one of the following flags:

Value	Meaning
WFS_SIU_NO_CHANGE	Do not change the current reporting status.
WFS_SIU_ENABLE_EVENT	The Guidance Light Indicators should report
	whenever any of them changes its state.
WFS_SIU_DISABLE_EVENT	The Guidance Light Indicators should not
	report any changes of their states.

fwGuidLights [WFS_SIU_CARDUNIT]

Specifies whether the Guidance Light Indicator on the Card Unit (IDC) should report whenever it changes status.

fwGuidLights [WFS_SIU_PINPAD]

Specifies whether the Guidance Light Indicator on the PIN pad unit should report whenever it changes status.

fwGuidLights [WFS_SIU_NOTESDISPENSER]

Specifies whether the Guidance Light Indicator on the note dispenser unit should report whenever it changes status.

fwGuidLights [WFS_SIU_COINDISPENSER]

Specifies whether the Guidance Light Indicator on the coin dispenser unit should report whenever it changes status.

fwGuidLights [WFS_SIU_RECEIPTPRINTER]

Specifies whether the Guidance Light Indicator on the receipt printer unit should report whenever it changes status.

fwGuidLights [WFS_SIU_PASSBOOKPRINTER]

Specifies whether the Guidance Light Indicator on the passbook printer unit should report whenever it changes status.

fwGuidLights [WFS_SIU_ENVDEPOSITORY]

Specifies whether the Guidance Light Indicator on the envelope depository unit should report whenever it changes status.

fwGuidLights [WFS_SIU_CHEQUEUNIT]

Specifies whether the Guidance Light Indicator on the cheque processing unit should report whenever it changes status.

fwGuidLights [WFS_SIU_BILLACCEPTOR]

Specifies whether the Guidance Light Indicator on the bill acceptor unit should report whenever it changes status.

fwGuidLights [WFS_SIU_ENVDISPENSER] Specifies whether the Guidance Light Indicator on the envelope dispenser unit should report whenever it changes status.

fwGuidLights [WFS_SIU_DOCUMENTPRINTER]

Specifies whether the Guidance Light Indicator on the document printer should report whenever it changes status.

fwGuidLights [WFS_SIU_COINACCEPTOR]

Specifies whether the Guidance Light Indicator on the coin acceptor should report whenever it changes status.

fwGuidLights [WFS_SIU_SCANNER]

Specifies whether the Guidance Light Indicator on the scanner unit should report whenever it changes status.

lpszExtra

Pointer to a list of vendor-specific, or any other extended, information. The information is returned as a series of "key=value" strings so that it is easily extensible by Service Providers. Each string is null-terminated, with the final string terminating with two null characters. An empty list may be indicated by either a NULL pointer or a pointer to two consecutive null characters.

Output Param None.

Error Codes In addition to the generic error codes defined in [Ref. 1], the following error codes can be generated by this command:

	Value	Meaning
	WFS_ERR_SIU_INVALID_PORT	An attempt to enable or disable events to a port was invalid because the port does not exist.
	WFS_ERR_SIU_SYNTAX	The command was invoked with incorrect input data. E.g. an attempt to both enable and disable events to the same port was made.
Events	In addition to the generic events defined in [Ref. 1 command:], the following events can be generated by this
	Value	Meaning
	WFS_EXEE_SIU_PORT_ERROR	An error occurred while enabling or disabling events on one or more ports.
C (

Comments No action has been taken if this command returns an error. If a hardware error occurs while executing the command, the command will return OK, but execute event(s) will be generated which indicate(s) the port(s) which have failed.

5.2 WFS_CMD_SIU_SET_PORTS

Description This command is used to set or clear one or more output ports (indicators) in the Sensors and Indicators Unit.

Input Param LPWFSSIUSETPORTS lpSetPorts;

typedef struct _wfs_;	siu_set_ports
{	
WORD	<pre>fwDoors [WFS_SIU_DOORS_SIZE];</pre>
WORD	<pre>fwIndicators [WFS_SIU_INDICATORS_SIZE];</pre>
WORD	<pre>fwAuxiliaries [WFS_SIU_AUXILIARIES_SIZE];</pre>
WORD	<pre>fwGuidLights [WFS_SIU_GUIDLIGHTS_SIZE];</pre>
LPSTR	lpszExtra;
} WFSSIUSETPORTS, *LPWFSSIUSETPORTS;	

fwDoors [WFS_SIU_CABINET]

Specifies whether all Cabinet Doors should be bolted or unbolted. Specified as one of the following flags:

Meaning
Do not change the current status of the
Cabinet Doors.
All Cabinet Doors are bolted.
All Cabinet Doors are unbolted.

fwDoors [WFS_SIU_SAFE]

Specifies whether the Safe Doors should be bolted or unbolted. Specified as one of the following flags:

Meaning
Do not change the current status of the Safe
Doors.
The Safe Doors are bolted.
The Safe Doors are unbolted.

fwDoors [WFS_SIU_VANDALSHIELD]

Specifies whether the Vandal Shield should change position. Specified as one of the following flags:

Value	Meaning
WFS_SIU_NO_CHANGE	Do not change the current position of the
	Vandal Shield.
WFS_SIU_CLOSED	The Vandal Shield is closed.
WFS_SIU_OPEN	The Vandal Shield is opened.
WFS_SIU_SERVICE	The Vandal Shield is set in service position.
WFS_SIU_KEYBOARD	The Vandal Shield is set in position that
	permits access to the keyboard.

fwDoors [WFS_SIU_CABINET_FRONT]

Specifies whether the Front Cabinet Doors should be bolted or unbolted. Specified as one of the following flags:

Value	Meaning
WFS_SIU_NO_CHANGE	Do not change the current status of the Front
	Cabinet Doors.
WFS_SIU_BOLT	All Front Cabinet Doors are bolted.
WFS_SIU_UNBOLT	All Front Cabinet Doors are unbolted.

fwDoors [WFS_SIU_CABINET_REAR]

Specifies whether the Rear Cabinet Doors should be bolted or unbolted. Specified as one of the following flags:

Value	Meaning
WFS_SIU_NO_CHANGE	Do not change the current status of the Rear
	Cabinet Doors.

WFS_SIU_BOLT WFS_SIU_UNBOLT All Rear Cabinet Doors are bolted. All Rear Cabinet Doors are unbolted.

fwDoors [WFS_SIU_CABINET_LEFT]

Specifies whether the Left Cabinet Doors should be bolted or unbolted. Specified as one of the following flags:

Value	Meaning
WFS_SIU_NO_CHANGE	Do not change the current status of the Left
	Cabinet Doors.
WFS_SIU_BOLT	All Left Cabinet Doors are bolted.
WFS_SIU_UNBOLT	All Left Cabinet Doors are unbolted.

fwDoors [WFS_SIU_CABINET_RIGHT]

Specifies whether the Right Cabinet Doors should be bolted or unbolted. Specified as one of the following flags:

Value	Meaning
WFS_SIU_NO_CHANGE	Do not change the current status of the Right
	Cabinet Doors.
WFS_SIU_BOLT	All Right Cabinet Doors are bolted.
WFS_SIU_UNBOLT	All Right Cabinet Doors are unbolted.
	C

fwIndicators [WFS_SIU_OPENCLOSE]

Specifies whether the Open/Closed Indicator should show Open or Close to a consumer. Specified as one of the following flags:

Value	Meaning
WFS_SIU_NO_CHANGE	Do not change the current status of the
	Open/Closed Indicator.
WFS_SIU_CLOSED	The Open/Closed Indicator is changed to
	show that the terminal is closed for a
	consumer.
WFS_SIU_OPEN	The Open/Closed Indicator is changed to
	show that the terminal is open to be used by
	a consumer.

fwIndicators [WFS_SIU_FASCIALIGHT]

Specifies whether the Fascia Lights should be turned on or off. Specified as one of the following flags:

Value	Meaning
WFS_SIU_NO_CHANGE	Do not change the current status of the light.
WFS_SIU_OFF	The Fascia Light is turned off.
WFS_SIU_ON	The Fascia Light is turned on.

fwIndicators [WFS_SIU_AUDIO]

Specifies whether the Audio Indicator should be turned on or off. Specified as one of the following flags of type A and B, or as WFS_SIU_CONTINUOUS in combination with one of the flags of type B:

Value	Meaning	Туре
WFS_SIU_NO_CHANGE	Do not change the current status	А
	of the Audio Indicator.	
WFS_SIU_OFF	The Audio Indicator is turned off.	А
WFS_SIU_KEYPRESS	The Audio Indicator sounds a key	В
	click signal.	
WFS_SIU_EXCLAMATION	The Audio Indicator sounds an	В
	exclamation signal.	
WFS_SIU_WARNING	The Audio Indicator sounds a	В
	warning signal.	
WFS_SIU_ERROR	The Audio Indicator sounds an	В
	error signal.	
WFS_SIU_CRITICAL	The Audio Indicator sounds a	В
	critical error signal.	
	5	

WFS_SIU_CONTINUOUS

The Audio Indicator sound is C turned on continuously.

fwIndicators [WFS_SIU_HEATING]

Specifies whether the Internal Heating device should be turned on or off. Specified as one of the following flags:

Value	Meaning
WFS_SIU_NO_CHANGE	Do not change the current status of the
	Internal Heating device.
WFS_SIU_OFF	The Internal Heating device is turned off.
WFS_SIU_ON	The Internal Heating device is turned on.

fwIndicators [WFS_SIU_CONSUMER_DISPLAY_BACKLIGHT]

Specifies whether the Consumer Display Backlight should be turned on or off. Specified as one of the following flags:

Value	Meaning
WFS_SIU_NO_CHANGE	Do not change the current status of the
	Consumer Display Backlight.
WFS_SIU_ON	The Consumer Display Backlight is turned
WFS_SIU_OFF	on. The Consumer Display Backlight is turned off.

fwIndicators [WFS_SIU_SIGNAGEDISPLAY]

Specifies whether the Consumer Display Backlight should be turned on or off. Specified as one of the following flags:

Value	Meaning
WFS_SIU_NO_CHANGE	Do not change the current status of the
	Signage Display.
WFS_SIU_ON	The Signage Display is turned on.
WFS_SIU_OFF	The Signage Display is turned off.

fwIndicators [WFS_SIU_TRANSINDICATOR]

Specifies whether the Transaction Indicators should be turned on or off. All Transaction Indicators must be specified and each bit of this value represents one Transaction Indicator. Each bit is specified as one of the following binary values:

Value	Meaning
0	The Transaction Indicator is turned off.
1	The Transaction Indicator is turned on.

The following flags can be used to reference each Transaction Indicator.

Value	Meaning	
WFS_SIU_LAMP1	Transaction Indicator 1.	
WFS_SIU_LAMP2	Transaction Indicator 2.	
 WFS SIU LAMP16	Transaction Indicator 16.	

fwIndicators [WFS_SIU_GENERALOUTPUTPORT]

Specifies whether the General-Purpose Output Ports should be turned on or off. All General-Purpose Output Ports must be specified and each bit of this value represents one General-Purpose Output Port. Each bit is specified as one of the following binary values:

Value	Meaning
0	The General-Purpose Output Port is turned
	off.
1	The General-Purpose Output Port is turned
	on.

The following flags can be used to reference each General-Purpose Output Port.

Value	Meaning
WFS_SIU_GPP1	General-Purpose Output Port 1.

WFS_SIU_GPP2

WFS SIU GPP16

General-Purpose Output Port 2.

General-Purpose Output Port 16.

fwAuxiliaries [*WFS_SIU_VOLUME*]

Specifies whether the value of the Volume Control should be changed. If so, the value of Volume Control is defined in an interval from 1 to 1000 where 1 is the lowest volume level and 1000 is the highest volume level. Specified as one of the following values:

Value	Meaning
WFS_SIU_NO_CHANGE	Do not change the current status of the
	Volume Control.
1,, 1000	The volume level. This field is handled as an
	unsigned short. If a value greater than 1000
	is used, the provider will map the value to
	1000.

fwAuxiliaries [WFS_SIU_UPS]

Specifies whether the UPS device should be engaged or disengaged. The UPS device should not be engaged when the charge level is low. Specified as one of the following flags:

Value	Meaning
WFS_SIU_NO_CHANGE	Do not change the current status of the UPS
	device.
WFS_SIU_ENGAGE	Engage the UPS.
WFS_SIU_DISENGAGE	Disengage the UPS.

fwAuxiliaries[WFS_SIU_REMOTE_STATUS_MONITOR]

Specifies whether the state of the Remote Status Monitor device should be changed. Specified as WFS_SIU_NO_CHANGE or a combination of one or more of the following flags of type B, C and D, with at most one flag from each type.

Value	Meaning	Туре
WFS_SIU_NO_CHANGE	Do not change the current status	А
	of the Remote Status Monitor	
	device.	
WFS_SIU_GREEN_LED_ON	Turn on the green LED on the	В
	Remote Status Monitor device.	
WFS_SIU_GREEN_LED_OFF	Turn off the green LED on the	В
	Remote Status Monitor device.	
WFS_SIU_AMBER_LED_ON	Turn on the amber LED on the	С
	Remote Status Monitor device.	
WFS_SIU_AMBER_LED_OFF	Turn off the amber LED on the	С
	Remote Status Monitor device.	
WFS_SIU_RED_LED_ON	Turn on the red LED on the	D
	Remote Status Monitor device.	
WFS_SIU_RED_LED_OFF	Turn off the red LED on the	D
	Remote Status Monitor device.	

fwAuxiliaries[WFS_SIU_AUDIBLE_ALARM]

Specifies whether the state of the Audible Alarm device should be changed. Specified as one of the following flags:

Value	Meaning
WFS_SIU_NO_CHANGE	Do not change the status of the Audible
	Alarm device.
WFS_SIU_OFF	Turn off the Audible Alarm device.
WFS_SIU_ON	Turn on the Audible Alarm device.

fwAuxiliaries [WFS_SIU_ENHANCEDAUDIOCONTROL]

Specifies whether the state of the Enhanced Audio Controller should be changed. Note that this will only be acted upon for hardware environments that return

WFS_SIU_MODE_CONTROLLABLE for the *WFS_SIU_ENHANCEDAUDIOCONTROL* auxiliary in the WFS_INF_SIU_CAPABILITIES command. Specified as one of the following flags:

Value	Meaning
WFS_SIU_NO_CHANGE	Do not change status of the Enhanced Audio
	Controller.
WFS_SIU_PUBLICAUDIO_MANUAL	Set the Enhanced Audio Controller to manual mode, public state (i.e. audio will be
	played through speakers only).
WFS_SIU_PUBLICAUDIO_AUTO	Set the Enhanced Audio Controller to auto
	mode, public state (i.e. audio will be played
	through speakers). When a Privacy Device is
	activated (headset connected/handset off-
WFS_SIU_PUBLICAUDIO_SEMI_AUTO	hook), the device will go to the private state. Set the Enhanced Audio Controller to semi-
WIS_SIC_I UDEICAUDIO_SEMI_ACTO	auto mode, public state (i.e. audio will be
	played through speakers). When a Privacy
	Device is activated, the device will go to the
	private state.
WFS_SIU_PRIVATEAUDIO_MANUAL	Set the Enhanced Audio Controller to
	manual mode, private state (i.e. audio will be played only through a connected Privacy
	Device). In private mode, no audio is
	transmitted through the speakers.
WFS_SIU_PRIVATEAUDIO_AUTO	Set the Enhanced Audio Controller to auto
	mode, private state (i.e. audio will be played
	only through an activated Privacy Device). In private mode, no audio is transmitted
	through the speakers. When a Privacy
	Device is deactivated (headset
	disconnected/handset on-hook), the device
	will go to the public state.
WFS_SIU_PRIVATEAUDIO_SEMI_AUTO	Set the Enhanced Audio Controller to semi-
	auto mode, private state (i.e. audio will be played only through an activated Privacy
	Device). In private mode, no audio is
	transmitted through the speakers. When a
	Privacy Device is deactivated, the device
	will remain in the private state.

fwGuidLights [...]

Specifies whether the Guidance Light Indicators should be turned on or off, or if they should flash. All member elements of the Guidance Light Indicators structure can be specified as one of the following values:

Value	Meaning
WFS_SIU_NO_CHANGE	Do not change the current status of the
	Guidance Light Indicator.
WFS_SIU_OFF	The Guidance Light Indicator is turned off.
WFS_SIU_SLOW_FLASH	The Guidance Light Indicator is set to flash slowly.
WFS_SIU_MEDIUM_FLASH	The Guidance Light Indicator is set to flash at a medium frequency.
WFS_SIU_QUICK_FLASH	The Guidance Light Indicator is set to flash quickly.
WFS_SIU_CONTINUOUS	The Guidance Light Indicator is turned on continuously (steady).

fwGuidLights [*WFS_SIU_CARDUNIT*] Specifies the state of the Guidance Light Indicator on the Card Unit (IDC).

fwGuidLights [WFS_SIU_PINPAD] Specifies the state of the Guidance Light Indicator on the PIN pad unit.

fwGuidLights [WFS_SIU_NOTESDISPENSER] Specifies the state of the Guidance Light Indicator on the note dispenser unit. *fwGuidLights* [WFS_SIU_COINDISPENSER] Specifies the state of the Guidance Light Indicator on the coin dispenser unit.

fwGuidLights [*WFS_SIU_RECEIPTPRINTER*] Specifies the state of the Guidance Light Indicator on the receipt printer unit.

fwGuidLights [WFS_SIU_PASSBOOKPRINTER] Specifies the state of the Guidance Light Indicator on the passbook printer unit.

fwGuidLights [WFS_SIU_ENVDEPOSITORY] Specifies the state of the Guidance Light Indicator on the envelope depository unit.

fwGuidLights [WFS_SIU_CHEQUEUNIT] Specifies the state of the Guidance Light Indicator on the cheque processing unit.

fwGuidLights [*WFS_SIU_BILLACCEPTOR*] Specifies the state of the Guidance Light Indicator on the bill acceptor unit.

fwGuidLights [WFS_SIU_ENVDISPENSER] Specifies the state of the Guidance Light Indicator on the envelope dispenser unit.

fwGuidLights [WFS_SIU_DOCUMENTPRINTER] Specifies the state of the Guidance Light Indicator on the document printer.

fwGuidLights [WFS_SIU_COINACCEPTOR] Specifies the state of the Guidance Light Indicator on the coin acceptor.

fwGuidLights [*WFS_SIU_SCANNER*] Specifies the state of the Guidance Light Indicator on the scanner unit.

lpszExtra

Pointer to a list of vendor-specific, or any other extended, information. The information is returned as a series of "key=value" strings so that it is easily extensible by Service Providers. Each string is null-terminated, with the final string terminating with two null characters. An empty list may be indicated by either a NULL pointer or a pointer to two consecutive null characters.

Output Param None.

Error Codes In addition to the generic error codes defined in [Ref. 1], the following error codes can be generated by this command:

	Value	Meaning
	WFS_ERR_SIU_INVALID_PORT	An attempt to set a port to a new value was invalid because the port does not exist or the port is pre-configured as an input port.
	WFS_ERR_SIU_SYNTAX	The command was invoked with incorrect input data.
Events	addition to the generic events defined in [Ref. 1], the following events can be generated by this ommand:	

Value	Meaning
WFS_EXEE_SIU_PORT_ERROR	An error occurred while attempting to set or clear one or more output ports (indicators).

Comments No action has been taken if this command returns an error. If a hardware error occurs while executing the command, the command will return OK, but execute event(s) will be generated which indicate(s) the port(s) which have failed.

5.3 WFS_CMD_SIU_SET_DOOR

Description This command is used to set the status of one of the doors.

Input Param LPWFSSIUSETDOOR lpSetDoor;

WORD

typedef struct _wfs_siu_set_door

wDoor;

WORD fwCommand;
} WFSSIUSETDOOR, *LPWFSSIUSETDOOR;

wDoor

Specifies the index of the door to set as one of the following values:

Value	Meaning
WFS_SIU_CABINET	Bolt/unbolt all Cabinet Doors.
WFS_SIU_SAFE	Bolt/unbolt the Safe Doors.
WFS_SIU_VANDALSHIELD	Set position of the Vandal Shield.
WFS_SIU_CABINET_FRONT	Bolt/unbolt all Front Cabinet Doors.
WFS_SIU_CABINET_REAR	Bolt/unbolt all Rear Cabinet Doors.
WFS_SIU_CABINET_LEFT	Bolt/unbolt all Left Cabinet Doors.
WFS SIU CABINET RIGHT	Bolt/unbolt all Right Cabinet Doors.

fwCommand

Specifies if the Cabinet or Safe doors should be bolted or unbolted or if the position of the Vandal Shield should be changed, as one of the following flags:

Value	Meaning
WFS_SIU_BOLT	Bolt the Safe or Cabinet Doors.
WFS_SIU_UNBOLT	Unbolt the Safe or Cabinet Doors.
WFS_SIU_OPEN	Open the Vandal Shield.
WFS_SIU_SERVICE	Position the Vandal Shield in service position.
WFS_SIU_KEYBOARD	Position the Vandal Shield to permit access to the keyboard.
WFS_SIU_CLOSED	Close the Vandal Shield.
	1 / 1 1 1

See WFS_CMD_SIU_SET_PORTS command for a detailed description.

Output Param None.

Error Codes In addition to the generic error codes defined in [Ref. 1], the following error codes can be generated by this command:

	Value	Meaning
	WFS_ERR_SIU_INVALID_PORT	An attempt to set a port to a new value was invalid because the port does not exist or the port is pre-configured as an input port.
	WFS_ERR_SIU_SYNTAX	The command was invoked with incorrect input data.
	WFS_ERR_SIU_PORT_ERROR	A hardware error occurred while executing the command.
Events	In addition to the generic events defined in [Re command:	ef. 1], the following events can be generated by this
	Value	Meaning
	WFS_EXEE_SIU_PORT_ERROR	An error occurred while attempting to set the status of the door.
Commonto	None	

Comments None.

5.4 WFS_CMD_SIU_SET_INDICATOR

Input Param LPWFSSIUSETINDICATOR lpSetIndicator;

typedef struct _wfs_siu_set_indicator

WORD wIndicator; WORD fwCommand; } WFSSIUSETINDICATOR, *LPWFSSIUSETINDICATOR;

wIndicator

Specifies the index of the indicator to set as one of the following values:

Value	Meaning
WFS_SIU_OPENCLOSE	Set Open/Close Indicator for the consumer.
WFS_SIU_FASCIALIGHT	Turn on/off the Fascia Light.
WFS_SIU_AUDIO	Turn on/off the Audio Indicator.
WFS_SIU_HEATING	Turn on/off the Heating device.
WFS_SIU_CONSUMER_DISPLAY_BACKLIGHT	
	Turn on/off the Consumer Display Backlight.
WFS_SIU_SIGNAGEDISPLAY	Turn on/off the Signage Display device.
WFS_SIU_TRANSINDICATOR	Turn on/off the Transaction Indicators.
WFS_SIU_GENERALOUTPUTPORT	Turn on/off the General-Purpose Output
	Ports.

fwCommand

Specifies the commands for the Open/Close Indicator, Fascia Light, Audio Indicator, Heating device, Consumer Display Backlight, Signage Display and General-Purpose Output Ports as one of the following flags:

Value	Meaning
WFS_SIU_CLOSED	The Open/Close Indicator is changed to
	show that the terminal is closed for a
	consumer.
WFS_SIU_OPEN	The Open/Close Indicator is changed to
	show that the terminal is open to be used by
	a consumer.
WFS_SIU_KEYPRESS	The Audio Indicator sounds a key click
	signal.
WFS_SIU_EXCLAMATION	The Audio Indicator sounds an exclamation
	signal.
WFS_SIU_WARNING	The Audio Indicator sounds a warning
	signal.
WFS_SIU_ERROR	The Audio Indicator sounds an error signal.
WFS_SIU_CRITICAL	The Audio Indicator sounds a critical error
	signal.
WFS_SIU_CONTINUOUS	The Audio Indicator sound is turned on
	continuously.
WFS_SIU_OFF	The Audio Indicator, Fascia Light, Heating
	device, Consumer Display Backlight or
	Signage Display is turned off.
WFS_SIU_ON	The Fascia Light, Heating device, Consumer
	Display Backlight or Signage Display is
	turned on.

For Transaction Indicators specifies whether the Transaction Indicators should be turned on or off. All Transaction Indicators must be specified and each bit of this value represents one Transaction Indicator. Each bit is specified as one of the following binary values:

Value	Meaning
0	The Transaction Indicator is turned off.
1	The Transaction Indicator is turned on.

The following flags can be used to reference each Transaction Indicator.

Value	Meaning
WFS_SIU_LAMP1	Transaction Indicator 1.
WFS_SIU_LAMP2	Transaction Indicator 2.
 WFS_SIU_LAMP16	Transaction Indicator 16.

For General-Purpose Output Ports specifies whether the General-Purpose Output Ports should be turned on or off. All General-Purpose Output Ports must be specified and each bit of this value represents one General-Purpose Output Port. Each bit is specified as one of the following binary values:

Value	Meaning
0	The General-Purpose Output Port is turned
	off.
1	The General-Purpose Output Port is turned
	on.

The following flags can be used to reference each General-Purpose Output Port.

Value	Meaning
WFS_SIU_GPP1 WFS_SIU_GPP2	General-Purpose Output Port 1. General-Purpose Output Port 2.
 WFS_SIU_GPP16	General-Purpose Output Port 16.

See WFS_CMD_SIU_SET_PORTS command for a detailed description.

Output Param None.

Error Codes In addition to the generic error codes defined in [Ref. 1], the following error codes can be generated by this command:

	5	
	Value	Meaning
	WFS_ERR_SIU_INVALID_PORT	An attempt to set a port to a new value was invalid because the port does not exist or the port is pre-configured as an input port.
	WFS_ERR_SIU_SYNTAX	The command was invoked with incorrect input data.
	WFS_ERR_SIU_PORT_ERROR	A hardware error occurred while executing the command.
Events	In addition to the generic events defined in [Re command:	ef. 1], the following events can be generated by this
	Value	Meaning
	WFS_EXEE_SIU_PORT_ERROR	An error occurred while attempting to set the status of the indicator.
Comments	None.	

5.5 WFS_CMD_SIU_SET_AUXILIARY

Description This command is used to set the status of an auxiliary indicator.

Input Param LPWFSSIUSETAUXILIARY lpSetAuxiliary;

typedef struct _wfs_siu_set_auxiliary

{
WORD wAuxiliary;
WORD fwCommand;
} WFSSIUSETAUXILIARY, *LPWFSSIUSETAUXILIARY;

wAuxiliary

Specifies the index of the auxiliary indicator to set as one of the following values:

Value	Meaning
WFS_SIU_VOLUME	Set the value of the Volume Control.
WFS_SIU_UPS	Set the value of the UPS.
WFS_SIU_REMOTE_STATUS_MONITOR	Set the value of the Remote Status Monitor.
WFS_SIU_AUDIBLE_ALARM	Set the value of the Audible Alarm.
WFS_SIU_ENHANCEDAUDIOCONTROL	Set the Value of the Enhanced Audio
	Controller.

fwCommand

It specifies the values for the auxiliary specified by *wAuxiliary*. Specified as one of the following values:

Value	Meaning
1,, 1000	The volume level. This field is handled as an
	unsigned short. If a value greater than 1000
	is used, the provider will map the value to
	1000.
WFS_SIU_ENGAGE	Engage the UPS.
WFS_SIU_DISENGAGE	Disengage the UPS.
WFS_SIU_GREEN_LED_ON	Turn on the green LED on the Remote Status Monitor.
WFS_SIU_GREEN_LED_OFF	Turn off the green LED on the Remote
	Status Monitor.
WFS_SIU_AMBER_LED_ON	Turn on the amber LED on the Remote Status Monitor.
WFS_SIU_AMBER_LED_OFF	Turn off the amber LED on the Remote
	Status Monitor.
WFS_SIU_RED_LED_ON	Turn on the red LED on the Remote Status
	Monitor.
WFS_SIU_RED_LED_OFF	Turn off the red LED on the Remote Status
	Monitor.
WFS_SIU_OFF	Turn off the Audible Alarm.
WFS_SIU_ON	Turn on the Audible Alarm.
WFS_SIU_PUBLICAUDIO_MANUAL	Set the Enhanced Audio Controller to
	manual mode, public state (i.e. audio will be
	played through speakers only).
WFS_SIU_PUBLICAUDIO_AUTO	Set the Enhanced Audio Controller to auto
	mode, public state (i.e. audio will be played
	through speakers). When a Privacy Device is
	activated (headset connected/handset off-
	hook), the device will go to the private state.
WFS_SIU_PUBLICAUDIO_SEMI_AUTO	Set the Enhanced Audio Controller to semi-
	auto mode, public state (i.e. audio will be
	played through speakers). When a Privacy
	Device is activated, the device will go to the
	private state.

GWA 10374-10		
	WFS_SIU_PRIVATEAUDIO_MANUAL WFS_SIU_PRIVATEAUDIO_AUTO	Set the Enhanced Audio Controller to manual mode, private state (i.e. audio will be played only through a connected Privacy Device). In private mode, no audio is transmitted through the speakers. Set the Enhanced Audio Controller to auto mode, private state (i.e. audio will be played only through an activated Privacy Device). In private mode, no audio is transmitted through the speakers. When a Privacy Device is deactivated (headset disconnected/handset on-hook), the device will go to the public state. Set the Enhanced Audio Controller to semi- auto mode, private state (i.e. audio will be played only through an activated Privacy Device). In private mode, no audio is transmitted through the speakers. When a Privacy Device is deactivated, the device will remain in the private state.
		-
	See WFS_CMD_SIU_SET_PORTS command for a	a detailed description.
Output Param	None.	
Error Codes	r Codes In addition to the generic error codes defined in [Ref. 1], the following error codes can be generated by this command:	
	Value	Meaning
	WFS_ERR_SIU_INVALID_PORT WFS_ERR_SIU_SYNTAX WFS_ERR_SIU_PORT_ERROR	An attempt to set a port to a new value was invalid because the port does not exist or the port is pre-configured as an input port. The command was invoked with incorrect input data. A hardware error occurred while executing the command.
Events	In addition to the generic events defined in [Ref. 1], the following events can be generated by command:	
	Value	Meaning
	WFS_EXEE_SIU_PORT_ERROR	An error occurred while attempting to set the status of the auxiliary indicator.
Comments	CommentsWhen wAuxiliary is any value other than WFS_SIU_REMOTE_STATUS_MONITOR the fwCommand parameter should contain one of the values that correspond to the auxiliary defined in wAuxiliary.When wAuxiliary is WFS_SIU_REMOTE_STATUS_MONITOR then the fwCommand parameter may be specified as a combination of one or more of the following flags of type A, B and C, with at most one flag from each type.	
	Value	Meaning Type
	WFS_SIU_GREEN_LED_ON	Turn on the green LED on the A
	WFS_SIU_GREEN_LED_OFF	Remote Status Monitor device. Turn off the green LED on the A Pamota Status Monitor davica
	WFS_SIU_AMBER_LED_ON	Remote Status Monitor device.Turn on the amber LED on theBRemote Status Monitor device.
	WFS_SIU_AMBER_LED_OFF	Turn off the amber LED on the B Remote Status Monitor device

WFS_SIU_RED_LED_ON Remote Status Monitor device. WFS_SIU_RED_LED_OFF Turn off the red LED on the

Remote Status Monitor device.

Remote Status Monitor device.

С

С

Turn on the red LED on the

5.6 WFS_CMD_SIU_SET_GUIDLIGHT

Description This command is used to set the status of a guidance light indicator. **Input Param** LPWFSSIUSETGUIDLIGHT lpSetGuidLight; typedef struct _wfs_siu_set_guidlight WORD wGuidLight; WORD fwCommand; } WFSSIUSETGUIDLIGHT, *LPWFSSIUSETGUIDLIGHT; wGuidLight Specifies the index of the guidance light indicator to set as one of the following values: Meaning Value WFS SIU CARDUNIT Set the state of the Guidance Light Indicator on the Card Unit (IDC). WFS_SIU_PINPAD Set the state of the Guidance Light Indicator on the PIN pad unit. WFS_SIU_NOTESDISPENSER Set the state of the Guidance Light Indicator on the note dispenser unit. WFS_SIU_COINDISPENSER Set the state of the Guidance Light Indicator on the coin dispenser unit. WFS_SIU_RECEIPTPRINTER Set the state of the Guidance Light Indicator

> WFS_SIU_PASSBOOKPRINTER WFS_SIU_ENVDEPOSITORY WFS_SIU_CHEQUEUNIT

WFS_SIU_BILLACCEPTORon the cheque processing unit.WFS_SIU_BILLACCEPTORSet the state of the Guidance Light Indicator
on the bill acceptor unit.WFS_SIU_ENVDISPENSERSet the state of the Guidance Light Indicator
on the envelope dispenser unit.WFS_SIU_DOCUMENTPRINTERSet the state of the Guidance Light Indicator
on the document printer.WFS_SIU_COINACCEPTORSet the state of the Guidance Light Indicator
on the coin acceptor.WFS SIU SCANNERSet the state of the Guidance Light Indicator

Set the state of the Guidance Light Indicator on the scanner.

on the receipt printer unit.

on the passbook printer unit.

on the envelope depository unit.

Set the state of the Guidance Light Indicator

Set the state of the Guidance Light Indicator

Set the state of the Guidance Light Indicator

fwCommand

Specifies the state of the Guidance Light Indicators, as one of the following flags:

Value	Meaning
WFS_SIU_OFF	The Guidance Light Indicator is turned off.
WFS_SIU_SLOW_FLASH	The Guidance Light Indicator is set to flash
	slowly.
WFS_SIU_MEDIUM_FLASH	The Guidance Light Indicator is set to flash
	at a medium frequency.
WFS_SIU_QUICK_FLASH	The Guidance Light Indicator is set to flash
	quickly.
WFS_SIU_CONTINUOUS	The Guidance Light Indicator is turned on
	continuously (steady).

See WFS_CMD_SIU_SET_PORTS command for a detailed description.

Output Param None.

Error Codes In addition to the generic error codes defined in [Ref. 1], the following error codes can be generated by this command:

	Value	Meaning
	WFS_ERR_SIU_INVALID_PORT WFS_ERR_SIU_SYNTAX	An attempt to set a port to a new value was invalid because the port does not exist or the port is pre-configured as an input port. The command was invoked with incorrect input data.
Events	In addition to the generic events defined in [Ref. 1], the following events can be generated by command:	
	Value	Meaning
	WFS_EXEE_SIU_PORT_ERROR	An error occurred while attempting to set or clear one or more output ports (indicators).
Comments	The slow and medium flash rates must not be greater than 2.0 Hz. It should be noted that in order to comply with American Disabilities Act guidelines only a slow or medium flash rate must be used.	

Description	This command is used by the application to perform a hardware reset which will attempt to return the SIU devices to a known good state. This command does not over-ride a lock obtained on another application or service handle.	
Input Param	None.	
Output Param	None.	
Error Codes	In addition to the generic error codes defined in [Regenerated by this command:	ef. 1], the following error codes can be
	Value WFS_ERR_SIU_PORT_ERROR	Meaning A hardware error occurred while executing the command.
Events	In addition to the generic events defined in [Ref. 1] command:	, the following events can be generated by this
	Value	Meaning
	WFS_EXEE_SIU_PORT_ERROR	An error occurred while attempting to set or clear one or more output ports (indicators).
Comments	None.	

5.7 WFS_CMD_SIU_RESET

5.8 WFS_CMD_SIU_POWER_SAVE_CONTROL

Description	This command activates or deactivates the power-saving mode.	
	If the Service Provider receives another execute con Service Provider automatically exits the power savin If the Service Provider receives an information com Provider will not exit the power saving mode.	ng mode and executes the requested command.
	The SIU class power saving control covers hardwar indicators, fans, etc. The actual hardware covered by vendor dependent and configuration options may be saving control does not cover hardware supported b	y the SIU power saving control is device and offered by the vendor. The SIU class power
Input Param	LPWFSSIUPOWERSAVECONTROL lpPowerSaveControl;	
	<pre>typedef struct _wfs_siu_power_save_con</pre>	trol
	\ USHORT usMaxPowerSaveReco } WFSSIUPOWERSAVECONTROL, *LPWFSS	-
	<i>usMaxPowerSaveRecoveryTime</i> Specifies the maximum number of seconds in which operating state when exiting power save mode. The power save mode within this constraint. If <i>usMaxPo</i> device will exit the power saving mode.	device will be set to the highest possible
Output Param	None.	
Error Codes	In addition to the generic error codes defined in [Ref. 1], the following error codes can be generated by this command:	
	Value	Meaning
	WFS_ERR_SIU_POWERSAVETOOSHORT	The power saving mode has not been activated because the device is not able to resume from the power saving mode within the specified <i>usMaxPowerSaveRecoveryTime</i> value.
Events	In addition to the generic events defined in [Ref. 1], command:	the following events can be generated by this
	Value	Meaning
	WFS_SRVE_SIU_POWER_SAVE_CHANGE	The power save recovery time has changed.
Comments	None.	

5.9 WFS_CMD_SIU_SET_AUTOSTARTUP_TIME

Description This command is used to set the time at which the machine will automatically start. It is also used to disable automatic start-up.

If a new start-up time is set by this command it will replace any previously set start-up time.

Before the auto start-up can take place the operating system must be shut down.

Input Param LPWFSSIUSETSTARTUPTIME lpSetStartupTime;

```
typedef struct _wfs_siu_set_startup_time
    {
        WORD        wMode;
        LPSYSTEMTIME       lpStartTime;
    } WFSSIUSETSTARTUPTIME, *LPWFSSIUSETSTARTUPTIME;
```

wMode

Specifies the mode of the auto start-up control as one of the following flags.

Value	Meaning
WFS_SIU_AUTOSTARTUP_CLEAR	Disables the previously set automatic start-up
	time. The <i>lpStartTime</i> input parameter is ignored if this mode is set.
WFS_SIU_AUTOSTARTUP_SPECIFIC	One-time auto start-up at a specific time on a specific date. In the <i>lpStartTime</i> parameter,
	<i>wYear</i> , <i>wMonth</i> , <i>wDay</i> , <i>wHour</i> and <i>wMinute</i> must be set and all other fields are ignored.
WFS_SIU_AUTOSTARTUP_DAILY	Auto start-up at the same time every day. In
	the <i>lpStartTime</i> parameter, <i>wHour</i> and
	<i>wMinute</i> must be set and all other fields are ignored.
WFS_SIU_AUTOSTARTUP_WEEKLY	Auto start-up at a specified time on a specific
	day of every week. In the <i>lpStartTime</i>
	parameter, wDayOfWeek, wHour and
	<i>wMinute</i> must be set and all other fields are ignored.

lpStartTime

Specifies the auto start-up time.

Win32 SYSTEMTIME structure:

wYear

Specifies the year. This value is ignored if it is not relevant to the wMode value.

wMonth

Specifies the month. This value is ignored if it is not relevant to the *wMode* value.

wDayOfWeek

Specifies the day of the week, in values from 0 (Sunday) to 6 (Saturday). This value is ignored if it is not relevant to the wMode value.

wDay

Specifies the day of the month. This value is ignored if it is not relevant to the *wMode* value.

wHour

Specifies the hour. This value is ignored if it is not relevant to the *wMode* value.

wMinute

Specifies the minute. This value is ignored if it is not relevant to the wMode value.

wSecond This field is not used and must be zero.

wMilliseconds This field is not used and must be zero.

CWA 16374-10:2011 (E)

Output Param	None.
Error Codes	Only the generic error codes defined in [Ref. 1] can be generated by this command.
Events	None.
Comments	None.

6. Events

6.1 WFS_SRVE_SIU_PORT_STATUS

Description This event id is used to specify that a port has changed its state, due to the result of a command or to some external condition. Reporting of this event is controlled by the WFS_CMD_SIU_ENABLE_EVENTS command. Event reporting is disabled as a default situation.

Event Param LPWFSSIUPORTEVENT lpPortEvent;

typedef struct _wfs_siu_port_event
 {
 WORD wPortType;
 WORD wPortIndex;
 WORD wPortStatus;
 LPSTR lpszExtra;
 WFSSIUPORTEVENT, *LPWFSSIUPORTEVENT;
 }
}

wPortType

Specifies the type of sensors and indicators that has changed state by one of the following flags:

Value	Meaning
WFS_SIU_SENSORS	A port in the input sensors has changed state.
WFS_SIU_DOORS	A port in the door sensors has changed state.
WFS_SIU_INDICATORS	A port in the indicators has changed state.
WFS_SIU_AUXILIARIES	A port in the auxiliary indicators has
WFS_SIU_GUIDLIGHTS	changed state. A port in the guidance lights has changed state.

wPortIndex

Specifies the index of the port that has changed state by one of the following values:

Value	Meaning
WFS_SIU_OPERATORSWITCH	The Operator Switch has changed its state.
WFS_SIU_TAMPER	The Tamper Sensor has changed its state.
WFS_SIU_INTTAMPER	The Internal Tamper Sensor has changed its state.
WFS_SIU_SEISMIC	The Seismic Sensor has changed its state.
WFS_SIU_HEAT	The Heat Sensor has changed its state.
WFS_SIU_PROXIMITY	The Proximity Sensor has changed its state.
WFS_SIU_AMBLIGHT	The Ambient Light Sensor has changed its state.
WFS_SIU_ENHANCEDAUDIO	The Audio Jack has changed its state (a headset has been plugged-in or removed).
WFS_SIU_BOOT_SWITCH	The Boot Switch Sensor has changed its state.
WFS_SIU_CONSUMER_DISPLAY	The Consumer Display Sensor has changed its state.
WFS_SIU_OPERATOR_CALL_BUTTON	The Operator Call Button has changed its state.
WFS_SIU_HANDSETSENSOR	The Handset Sensor has changed its state.
WFS SIU GENERALINPUTPORT	At least one of the General-Purpose Input
	Ports has changed its state. The status should
	be checked to determine which General-
	Purpose Input Port has changed its state.
WFS_SIU_CABINET	The Cabinet Doors have changed their state.
WFS_SIU_SAFE	The Safe Doors have changed their state.
WFS_SIU_VANDALSHIELD	The Vandal Shield has changed its state.
WFS_SIU_CABINET_FRONT	The Front Cabinet Doors have changed their state.

WFS_SIU_CABINET_REAR	The Rear Cabinet Doors have changed their state.
WFS_SIU_CABINET_LEFT	The Left Cabinet Doors have changed their state.
WFS_SIU_CABINET_RIGHT	The Right Cabinet Doors have changed their state.
WFS_SIU_OPENCLOSE	The Open/Close Indicator state has changed.
WFS_SIU_FASCIALIGHT	The Fascia Light state has changed.
WFS_SIU_AUDIO	The Audio Indicator state has changed.
WFS_SIU_HEATING	The Heating device state has changed.
WFS_SIU_CONSUMER_DISPLAY_BACKLI	GHT The Consumer Display Backlight state has
	changed.
WFS_SIU_SIGNAGEDISPLAY	The Signage Display device state has changed.
WFS_SIU_TRANSINDICATOR	At least one of the Transaction Indicators has
	changed its value. Use the
	WFS_INF_SIU_STATUS command to
	determine which Transaction Indicators have
	changed.
WFS_SIU_GENERALOUTPUTPORT	At least one of the General-Purpose Output
	Ports has changed its state. Use the
	WFS_INF_SIU_STATUS command to
	determine which General-Purpose Output
WFS_SIU_VOLUME	Ports have changed. The Volume Control device has changed its
WIS_SIO_VOLUME	value.
WFS_SIU_UPS	The UPS device state has changed.
WFS_SIU_REMOTE_STATUS_MONITOR	The Remote Status Monitor device state has
	changed.
WFS_SIU_AUDIBLE_ALARM	The Audible Alarm device state has changed.
WFS_SIU_ENHANCEDAUDIOCONTROL	The Enhanced Audio Controller has changed
	state.
WFS_SIU_CARDUNIT	The Guidance Light Indicator state for the
	card unit has changed.
WFS_SIU_PINPAD	The Guidance Light Indicator state for the
	PIN pad unit has changed.
WFS_SIU_NOTESDISPENSER	The Guidance Light Indicator state for the
WEG GUL CONDIGNENGED	note dispenser unit has changed.
WFS_SIU_COINDISPENSER	The Guidance Light Indicator state for the coin dispenser unit has changed.
WFS_SIU_RECEIPTPRINTER	The Guidance Light Indicator state for the
WIS_SIC_RECENTIANTER	receipt printer unit has changed.
WFS_SIU_PASSBOOKPRINTER	The Guidance Light Indicator state for the
	passbook printer unit has changed.
WFS_SIU_ENVDEPOSITORY	The Guidance Light Indicator state for the
	envelope depository unit has changed.
WFS_SIU_CHEQUEUNIT	The Guidance Light Indicator state for the
	cheque unit has changed.
WFS_SIU_BILLACCEPTOR	The Guidance Light Indicator state for the
WES SHI ENVISIOENSED	bill acceptor unit has changed.
WFS_SIU_ENVDISPENSER	The Guidance Light Indicator state for the envelope dispenser unit has changed.
WFS_SIU_DOCUMENTPRINTER	The Guidance Light Indicator state for the
	Document Printer unit has changed.
WFS_SIU_COINACCEPTOR	The Guidance Light Indicator state for the
	coin acceptor has changed.
WFS_SIU_SCANNER	The Guidance Light Indicator state for the
	scanner has changed.

wPortStatus

Specifies the new state of the port indicated in the *wPortEvent*. See the WFS_INF_SIU_STATUS information command for the possible values.

lpszExtra

Pointer to a list of vendor-specific, or any other extended, information. The information is returned as a series of "key=value" strings so that it is easily extensible by Service Providers. Each string is null-terminated, with the final string terminating with two null characters. An empty list may be indicated by either a NULL pointer or a pointer to two consecutive null characters.

Comments None.

6.2 WFS_EXEE_SIU_PORT_ERROR

Description This event is used to specify that a port has detected an error.

Event Param LPWFSSIUPORTERROR lpPortError;

```
typedef struct _wfs_siu_port_error
```

{	
WORD	wPortType;
WORD	wPortIndex;
HRESULT	PortError;
WORD	wPortStatus;
LPSTR	lpszExtra;
} WFSSIUPORTERR	ROR, *LPWFSSIUPORTERROR;

wPortType

Specifies the type of sensors and indicators that has detected an error by one of the following flags:

Value	Meaning
WFS_SIU_SENSORS	A port in the input sensors has detected an
	error.
WFS_SIU_DOORS	A port in the door sensors has detected an
	error.
WFS_SIU_INDICATORS	A port in the indicators has detected an error.
WFS_SIU_AUXILIARIES	A port in the auxiliary Indicators has
	detected an error.
WFS_SIU_GUIDLIGHTS	A port in the guidance lights has detected an
	error.

wPortIndex

Specifies the index of the port that has detected an error by one of the following values:

Value	Meaning
WFS_SIU_OPERATORSWITCH	The Operator Switch has detected an error.
WFS_SIU_TAMPER	The Tamper Sensor has detected an error.
WFS_SIU_INTTAMPER	The internal Tamper Sensor has detected an
	error.
WFS_SIU_SEISMIC	The Seismic Sensor has detected an error.
WFS_SIU_HEAT	The Heat Sensor has detected an error.
WFS_SIU_PROXIMITY	The Proximity Sensor has detected an error.
WFS_SIU_AMBLIGHT	The Ambient Light Sensor has detected an
	error.
WFS_SIU_ENHANCEDAUDIO	The Audio Jack Sensor has detected an error.
WFS_SIU_BOOT_SWITCH	The Boot Switch Sensor has detected an
	error.
WFS_SIU_CONSUMER_DISPLAY	The Consumer Display has detected an error.
WFS_SIU_OPERATOR_CALL_BUTTON	The Operator Call Button has detected an
	error.
WFS_SIU_HANDSETSENSOR	The Handset Sensor has detected an error.
WFS_SIU_GENERALINPUTPORT	The General-Purpose Input Port has detected
	an error.
WFS_SIU_CABINET	The Cabinet Doors have detected an error.
WFS_SIU_SAFE	The Safe Doors have detected an error.
WFS_SIU_VANDALSHIELD	The Vandal Shield has detected an error.
WFS_SIU_CABINET_FRONT	The Front Cabinet Doors have detected an
	error.
WFS_SIU_CABINET_REAR	The Rear Cabinet Doors have detected an
	error.
WFS_SIU_CABINET_LEFT	The Left Cabinet Doors have detected an
	error.
WFS_SIU_CABINET_RIGHT	The Right Cabinet Doors have detected an
	error.

WFS_SIU_OPENCLOSE	The Open/Close Indicator has detected an
	error.
WFS_SIU_FASCIALIGHT	The Fascia Light state has detected an error. The Audio Indicator state has detected an
WFS_SIU_AUDIO	error.
WFS_SIU_HEATING	The Heating device state has detected an
WIS_SIU_HEATING	error.
WFS_SIU_CONSUMER_DISPLAY_BACKLI	
	The Consumer Display Backlight state has
	detected an error.
WFS_SIU_SIGNAGEDISPLAY	The Signage Display device state has
	detected an error.
WFS_SIU_TRANSINDICATOR	The Transaction Indicator state has detected
	an error.
WFS_SIU_GENERALOUTPUTPORT	The General-Purpose Output Port has
	detected an error.
WFS_SIU_VOLUME	The Volume Control device has detected an
	error.
WFS_SIU_UPS WFS_SIU_REMOTE_STATUS_MONITOR	The UPS device has detected an error. The Remote Status Monitor device has
WFS_SIU_REMOTE_STATUS_MONITOR	detected an error.
WFS_SIU_AUDIBLE_ALARM	The Audible Alarm device has detected an
WIS_SIC_ACDIDLL_ALARM	error.
WFS_SIU_ENHANCEDAUDIOCONTROL	The Enhanced Audio Controller has detected
	an error.
WFS_SIU_CARDUNIT	The Guidance Light Indicator for the card
	unit has detected an error.
WFS_SIU_PINPAD	The Guidance Light Indicator for the PIN
	pad unit has detected an error.
WFS_SIU_NOTESDISPENSER	The Guidance Light Indicator for the note
	dispenser unit has detected an error.
WFS_SIU_COINDISPENSER	The Guidance Light Indicator for the coin
WEG GILL DECENTRONITED	dispenser unit has detected an error.
WFS_SIU_RECEIPTPRINTER	The Guidance Light Indicator for the receipt
WFS_SIU_PASSBOOKPRINTER	printer unit has detected an error. The Guidance Light Indicator for the
WIS_SIU_FASSBOOKFRINTER	passbook printer unit has detected an error.
WFS_SIU_ENVDEPOSITORY	The Guidance Light Indicator for the
	envelope depository unit has detected an
	error.
WFS_SIU_CHEQUEUNIT	The Guidance Light Indicator for the cheque
	unit has detected an error.
WFS_SIU_BILLACCEPTOR	The Guidance Light Indicator for the bill
	acceptor unit has detected an error.
WFS_SIU_ENVDISPENSER	The Guidance Light Indicator for the
	envelope dispenser unit has detected an
	error.
WFS_SIU_DOCUMENTPRINTER	The Guidance Light Indicator for the
WES SILL COINACCEPTOR	document printer has detected an error.
WFS_SIU_COINACCEPTOR	The Guidance Light Indicator for the coin acceptor has detected an error.
WFS_SIU_SCANNER	The Guidance Light Indicator for the scanner
WID_DIO_DOMNINER	has detected an error.

PortError

Specifies the error of the port indicated in the *wPortType* and *wPortIndex* by one of the following values:

Value	Meaning
WFS_ERR_SIU_INVALID_PORT	An attempt to enable or disable events to a port was invalid because the port does not exist.
WFS_ERR_SIU_SYNTAX	Syntax error in the input parameters. E.g. an attempt to both enable and disable events to the same port was made.
WFS_ERR_SIU_PORT_ERROR	A hardware error occurred while executing a command.

wPortStatus

Specifies the new state of the port indicated by *wPortType* and *wPostIndex*. See the WFS_INF_SIU_STATUS information command for the possible values.

lpszExtra

Pointer to a list of vendor-specific, or any other extended, information. The information is returned as a series of "key=value" strings so that it is easily extensible by Service Providers. Each string is null-terminated, with the final string terminating with two null characters. An empty list may be indicated by either a NULL pointer or a pointer to two consecutive null characters.

Comments None.

6.3 WFS_SRVE_SIU_POWER_SAVE_CHANGE

Description	This service event specifies that the power save recovery time has changed.	
Event Param	LPWFSSIUPOWERSAVECHANGE lpPowerSaveChange;	
	<pre>typedef struct _wfs_siu_power_save_change { USHORT usPowerSaveRecoveryTime; } WFSSIUPOWERSAVECHANGE, *LPWFSSIUPOWERSAVECHANGE; usPowerSaveRecoveryTime Specifies the actual number of seconds required by the device to resume its normal operational state. This value is zero if the device exited the power saving mode.</pre>	

Comments None.

CWA 16374-10:2011 (E)

7. C - Header file

```
*
* xfssiu.h
             XFS - Sensors and Indicators Unit (SIU) definitions
                                                                           *
               Version 3.20 (March 02 2011)
#ifndef __INC_XFSSIU__H
#define __INC_XFSSIU__H
#ifdef ___cplusplus
extern "C" {
#endif
#include <xfsapi.h>
/* be aware of alignment */
#pragma pack (push, 1)
/* values of WFSSIUCAPS.wClass */
#define
           WFS_SERVICE_CLASS_SIU
                                              (8)
#define
           WFS SERVICE CLASS NAME SIU
                                              "STU"
#define
           WFS_SERVICE_CLASS_VERSION_SIU
                                              (0x1403) /* Version 3.20 */
#define
          SIU_SERVICE_OFFSET
                                              (WFS_SERVICE_CLASS_SIU * 100)
/* SIU Info Commands */
#define
           WFS_INF_SIU_STATUS
                                              (SIU_SERVICE_OFFSET + 1)
                                             (SIU_SERVICE_OFFSET + 2)
#define
           WFS_INF_SIU_CAPABILITIES
#define
          WFS_INF_SIU_GET_AUTOSTARTUP_TIME (SIU_SERVICE_OFFSET + 3)
/* SIU Command Verbs */
#define
           WFS_CMD_SIU_ENABLE_EVENTS
                                            (SIU_SERVICE_OFFSET + 1)
#define
           WFS_CMD_SIU_SET_PORTS
                                              (SIU_SERVICE_OFFSET + 2)
                                              (SIU_SERVICE_OFFSET + 3)
#define
           WFS_CMD_SIU_SET_DOOR
#define
           WFS_CMD_SIU_SET_INDICATOR
                                              (SIU_SERVICE_OFFSET + 4)
           WFS_CMD_SIU_SET_AUXILIARY
#define
                                              (SIU_SERVICE_OFFSET + 5)
#define
           WFS_CMD_SIU_SET_GUIDLIGHT
                                             (SIU_SERVICE_OFFSET + 6)
#define
           WFS CMD SIU RESET
                                              (SIU_SERVICE_OFFSET + 7)
         WFS_CMD_SIU_RESET(SIU_SERVICE_OFFSET + 7)WFS_CMD_SIU_POWER_SAVE_CONTROL(SIU_SERVICE_OFFSET + 8)WFS_CMD_SIU_SET_AUTOSTARTUP_TIME(SIU_SERVICE_OFFSET + 9)
#define
#define
/* SIU Messages */
#define
           WFS_SRVE_SIU_PORT_STATUS
                                              (SIU_SERVICE_OFFSET + 1)
#define
           WFS_EXEE_SIU_PORT_ERROR
                                              (SIU_SERVICE_OFFSET + 2)
#define
          WFS_SRVE_SIU_POWER_SAVE_CHANGE
                                             (SIU_SERVICE_OFFSET + 3)
/* Values of WFSSIUSTATUS.fwDevice */
#define
           WFS_SIU_DEVONLINE
                                              WFS_STAT_DEVONLINE
#define
           WFS_SIU_DEVOFFLINE
                                              WFS_STAT_DEVOFFLINE
#define
           WFS_SIU_DEVPOWEROFF
                                              WFS_STAT_DEVPOWEROFF
#define
           WFS_SIU_DEVNODEVICE
                                              WFS_STAT_DEVNODEVICE
#define
           WFS_SIU_DEVHWERROR
                                              WFS_STAT_DEVHWERROR
#define
           WFS_SIU_DEVUSERERROR
                                              WFS_STAT_DEVUSERERROR
          WFS_SIU_DEVBUSY
                                             WFS_STAT_DEVBUSY
#define
#define
           WFS_SIU_DEVFRAUDATTEMPT
                                              WFS_STAT_DEVFRAUDATTEMPT
          WFS_SIU_DEVPOTENTIALFRAUD
                                             WFS_STAT_DEVPOTENTIALFRAUD
#define
```

/* Size and max index of fwSensors array */

CWA 16374-10:2011 (E)

#define #define	WFS_SIU_SENSORS_SIZE WFS_SIU_SENSORS_MAX	(32) (WFS_SIU_SENSORS_SIZE - 1)
/* Size and	d max index of fwDoors array */	
#define #define	WFS_SIU_DOORS_SIZE WFS_SIU_DOORS_MAX	(16) (WFS_SIU_DOORS_SIZE - 1)
/* Size and	d max index of fwIndicators array */	
#define #define	WFS_SIU_INDICATORS_SIZE WFS_SIU_INDICATORS_MAX	(16) (WFS_SIU_INDICATORS_SIZE - 1)
/* Size ma:	x index of fwAuxiliaries array */	
#define #define	WFS_SIU_AUXILIARIES_SIZE WFS_SIU_AUXILIARIES_MAX	(16) (WFS_SIU_AUXILIARIES_SIZE - 1)
/* Size and	d max index of fwGuidLights array */	
#define #define	WFS_SIU_GUIDLIGHTS_SIZE WFS_SIU_GUIDLIGHTS_MAX	(16) (WFS_SIU_GUIDLIGHTS_SIZE - 1)
T T	of WFSSIUSTATUS.fwSensors [] WFSSIUCAPS.fwSensors [] WFSSIUENABLE.fwSensors [] WFSSIUPORTEVENT.wPortIndex WFSSIUPORTERROR.wPortIndex */	
<pre>#define #define #define</pre>	WFS_SIU_OPERATORSWITCH WFS_SIU_TAMPER WFS_SIU_INTTAMPER WFS_SIU_SEISMIC WFS_SIU_HEAT WFS_SIU_PROXIMITY WFS_SIU_AMBLIGHT WFS_SIU_ENHANCEDAUDIO WFS_SIU_BOOT_SWITCH WFS_SIU_CONSUMER_DISPLAY WFS_SIU_OPERATOR_CALL_BUTTON WFS_SIU_HANDSETSENSOR WFS_SIU_GENERALINPUTPORT	<pre>(0) (1) (2) (3) (4) (5) (6) (7) (8) (9) (10) (11) (12)</pre>
/* Indices	of WFSSIUSTATUS.fwDoors [] WFSSIUCAPS.fwDoors [] WFSSIUENABLE.fwDoors [] WFSSIUSETPORTS.fwDoors [] WFSSIUSETDOOR.wDoor WFSSIUPORTEVENT.wPortIndex WFSSIUPORTERROR.wPortIndex */	
<pre>#define #define #define #define #define #define #define #define</pre>	WFS_SIU_CABINET WFS_SIU_SAFE WFS_SIU_VANDALSHIELD WFS_SIU_CABINET_FRONT WFS_SIU_CABINET_REAR WFS_SIU_CABINET_LEFT WFS_SIU_CABINET_RIGHT	<pre>(0) (1) (2) (3) (4) (5) (6)</pre>
/* Indices	of WFSSIUSTATUS.fwIndicators [] WFSSIUCAPS.fwIndicators [] WFSSIUENABLE.fwIndicators [] WFSSIUSETPORTS.wIndicators [] WFSSIUSETINDICATOR.wIndicator WFSSIUPORTEVENT.wPortIndex	

WFSSIUPORTERROR.wPortIndex */

	WFSSIUPORIERROR.WPOILINGEX "/	
#define #define #define #define #define #define #define #define	WFS_SIU_OPENCLOSE WFS_SIU_FASCIALIGHT WFS_SIU_AUDIO WFS_SIU_HEATING WFS_SIU_CONSUMER_DISPLAY_BACKLIGHT WFS_SIU_SIGNAGEDISPLAY WFS_SIU_TRANSINDICATOR WFS_SIU_GENERALOUTPUTPORT	<pre>(0) (1) (2) (3) (4) (5) (6) (7)</pre>
<pre>/* Indices #define</pre>	<pre>s of WFSSIUSTATUS.fwAuxiliaries [] WFSSIUCAPS.fwAuxiliaries [] WFSSIUENABLE.fwAuxiliaries [] WFSSIUSETPORTS.wAuxiliaries [] WFSSIUSETAUXILIARY.wAuxiliary WFSSIUPORTEVENT.wPortIndex WFSSIUPORTERROR.wPortIndex */ WFS_SIU_VOLUME</pre>	(0)
#define #define #define #define	WFS_SIU_VOLOME WFS_SIU_UPS WFS_SIU_REMOTE_STATUS_MONITOR WFS_SIU_AUDIBLE_ALARM WFS_SIU_ENHANCEDAUDIOCONTROL	(1) (2) (3) (4)
/* Indice:	s of WFSSIUSTATUS.fwGuidLights [] WFSSIUCAPS.fwGuidLights [] WFSSIUENABLE.fwGuidLights [] WFSSIUSETPORTS.wGuidLights [] WFSSIUSETGUIDLIGHT.wGuidLight WFSSIUPORTEVENT.wPortIndex WFSSIUPORTERROR.wPortIndex */	
#define	WFS_SIU_CARDUNIT	(0)
#define	WFS_SIU_PINPAD	(1)
#define	WFS_SIU_NOTESDISPENSER	(2)
#define #define	WFS_SIU_COINDISPENSER WFS_SIU_RECEIPTPRINTER	(3) (4)
#define	WFS_SIU_PASSBOOKPRINTER	(5)
#define	WFS_SIU_ENVDEPOSITORY	(6)
#define #define	WFS_SIU_CHEQUEUNIT WFS SIU BILLACCEPTOR	(7) (8)
#define	WFS_SIU_ENVDISPENSER	(9)
#define	WFS_SIU_DOCUMENTPRINTER	(10)
#define	WFS_SIU_COINACCEPTOR	(11)
#define	WFS_SIU_SCANNER	(12)
/* Values	of WFSSIUSTATUS.fwSensors [] WFSSIUSTATUS.fwDoors [] WFSSIUSTATUS.fwIndicators [] WFSSIUSTATUS.fwAuxiliaries [] WFSSIUSTATUS.fwGuidLights [] WFSSIUCAPS.fwSensors [] WFSSIUCAPS.fwDoors [] WFSSIUCAPS.fwIndicators [] WFSSIUCAPS.fwAuxiliaries [] WFSSIUCAPS.fwGuidLights [] */	
#define #define	WFS_SIU_NOT_AVAILABLE WFS_SIU_AVAILABLE	(0x0000) (0x0001)
/* Values	of WFSSIUSTATUS.fwSensors [WFS_SIU_OP WFSSIUCAPS.fwSensors [WFS_SIU_OPERATO WFSSIUPORTEVENT.wPortStatus WFSSIUPORTERROR.wPortStatus */	
#define	WFS_SIU_RUN	(0x0001)
#define	WFS_SIU_MAINTENANCE	(0x0002)
#define	WFS_SIU_SUPERVISOR	(0x0004)

/* Values	s of WFSSIUSTATUS.fwDoors [WFSSIUSTATUS.fwIndicators WFSSIUCAPS.fwDoors [] WFSSIUCAPS.fwIndicators [WFSSIUSETPORTS.fwDoors [. WFSSIUSETPORTS.fwIndicato WFSSIUSETDOR.wDoor WFSSIUSETINDICATOR.fwComm WFSSIUPORTEVENT.wPortStat WFSSIUPORTERROR.wPortStat	[WFS_SIU_OPENCLOSE] WFS_SIU_OPENCLOSE]] rs [WFS_SIU_OPENCLOSE] and us	
#define	WFS_SIU_CLOSED	(0x0001)	
#define	WFS_SIU_OPEN	(0x0002)	
#define	WFS_SIU_LOCKED	(0x0004)	
#define	WFS_SIU_BOLTED	(0x0008)	
#define #define	WFS_SIU_SERVICE WFS_SIU_KEYBOARD	(0x0010) (0x0020)	
#define	WFS_SIU_AJAR	(0x0040)	
#define	WFS_SIU_JAMMED	(0x0080)	
<pre>/* Values of WFSSIUSTATUS.fwIndicators [WFS_SIU_AUDIO] WFSSIUSETPORTS.fwIndicators [WFS_SIU_AUDIO] WFSSIUSETINDICATOR.fwCommand WFSSIUPORTEVENT.wPortStatus WFSSIUPORTERROR.wPortStatus */</pre>			
#define	WEG CILL VEVDDECC	(0x0002)	
#define	WFS_SIU_KEYPRESS WFS_SIU_EXCLAMATION	(0x0002)	
#define	WFS_SIU_WARNING	(0x0008)	
#define	WFS_SIU_ERROR	(0x0010)	
#define	WFS_SIU_CRITICAL	(0x0020)	
#define	WFSSIUPORTEVENT.wPortStat WFSSIUPORTERROR.wPortStat		
1401110		(0110001)	
<pre>/* Flags for WFSSIUSTATUS.fwIndicators [WFS_SIU_TRANSINDICATOR] WFSSIUSETPORTS.fwIndicators [WFS_SIU_TRANSINDICATOR] WFSSIUSETINDICATOR.fwCommand WFSSIUPORTEVENT.wPortStatus[WFS_SIU_TRANSINDICATOR] WFSSIUPORTERROR.wPortStatus[WFS_SIU_TRANSINDICATOR] */</pre>			
#define	WFS_SIU_LAMP1	(0x0001)	
#define	WFS_SIU_LAMP2	(0x0002)	
#define	WFS_SIU_LAMP3	(0x0004)	
#define	WFS_SIU_LAMP4	(0x0008)	
#define	WFS_SIU_LAMP5	(0x0010)	
#define #define	WFS_SIU_LAMP6	(0x0020) (0x0040)	
#define	WFS_SIU_LAMP7 WFS_SIU_LAMP8	(0x0040) (0x0080)	
#define	WFS_SIU_LAMP8 WFS_SIU_LAMP9	(0x0100)	
#define	WFS_SIU_LAMP10	(0x0200)	
#define	WFS_SIU_LAMP11	(0x0400)	
#define	WFS_SIU_LAMP12	(0x0800)	
#define	WFS_SIU_LAMP13	(0x1000)	
#define	WFS_SIU_LAMP14	(0x2000)	
#define	WFS_SIU_LAMP15	(0x4000)	
#define	WFS_SIU_LAMP16	(0x8000)	
/* Values		us	

#define	WFS_SIU_GREEN_LED_ON	(0x0001)
#define	WFS_SIU_GREEN_LED_OFF	(0x0002)
#define	WFS_SIU_AMBER_LED_ON	(0x0004)

CWA 16374-10:2011 (E)

#define #define #define	WFS_SIU_AMBER_LED_OFF WFS_SIU_RED_LED_ON WFS_SIU_RED_LED_OFF	(0x0008) (0x0010) (0x0020)	
/* Values		<pre>s [WFS_SIU_ENHANCEDAUDIOCONTROL] [WFS_SIU_ENHANCEDAUDIOCONTROL] */</pre>	
#define #define #define #define #define #define	WFS_SIU_PUBLICAUDIO_MANUAL WFS_SIU_PUBLICAUDIO_AUTO WFS_SIU_PUBLICAUDIO_SEMI_AU WFS_SIU_PRIVATEAUDIO_MANUAJ WFS_SIU_PRIVATEAUDIO_AUTO WFS_SIU_PRIVATEAUDIO_SEMI_A	L (0x0008) (0x0010)	
/* Values	of WFSSIUSTATUS.fwSensors [. WFSSIUSTATUS.fwIndicators [. WFSSIUSTATUS.fwAuxiliaries [WFSSIUSTATUS.fwGuidLights [. WFSSIUCAPS.fwSensors [] WFSSIUCAPS.fwIndicators [WFSSIUSETPORTS.fwIndicators WFSSIUSETPORTS.fwIndicators WFSSIUSETPORTS.fwGuidLights WFSSIUSETINDICATOR.fwCommand WFSSIUSETAUXILIARY.fwCommand WFSSIUSETGUIDLIGHT.fwCommand WFSSIUPORTEVENT.wPortStatus]]] [] [] [] [] []	
#define #define #define #define #define #define	WFS_SIU_OFF WFS_SIU_ON WFS_SIU_SLOW_FLASH WFS_SIU_MEDIUM_FLASH WFS_SIU_QUICK_FLASH WFS_SIU_CONTINUOUS	(0x0001) (0x0002) (0x0004) (0x0008) (0x0010) (0x0080)	
<pre>/* Flags for WFSSIUSTATUS.fwSensors [WFS_SIU_GENERALINPUTPORT] WFSSIUSTATUS.fwIndicators [WFS_SIU_GENERALOUTPUTPORT] WFSSIUSETPORTS.fwIndicators [WFS_SIU_GENERALOUTPUTPORT] WFSSIUSETINDICATOR.fwCommand WFSSIUPORTEVENT.wPortStatus[WFS_SIU_GENERALINPUTPORT] WFSSIUPORTEVENT.wPortStatus[WFS_SIU_GENERALOUTPUTPORT] WFSSIUPORTERROR.wPortStatus[WFS_SIU_GENERALINPUTPORT] WFSSIUPORTERROR.wPortStatus[WFS_SIU_GENERALOUTPUTPORT] */</pre>			
<pre>#define #define #define</pre>	WFS_SIU_GPP1 WFS_SIU_GPP2 WFS_SIU_GPP3 WFS_SIU_GPP4 WFS_SIU_GPP6 WFS_SIU_GPP6 WFS_SIU_GPP7 WFS_SIU_GPP8 WFS_SIU_GPP9 WFS_SIU_GPP10 WFS_SIU_GPP10 WFS_SIU_GPP12 WFS_SIU_GPP13 WFS_SIU_GPP14 WFS_SIU_GPP15 WFS_SIU_GPP16	(0x0001) (0x0002) (0x0004) (0x0010) (0x0020) (0x0040) (0x0040) (0x0100) (0x0100) (0x0200) (0x0400) (0x1000) (0x2000) (0x4000) (0x8000)	

/* Values of WFSSIUSTATUS.fwSensors [WFS_SIU_PROXIMITY]
 WFSSIUSTATUS.fwSensors [WFS_SIU_ENHANCEDAUDIO]
 WFSSIUPORTEVENT.wPortStatus
 WFSSIUPORTERROR.wPortStatus */

#define #define		(0x0001) (0x0002)	
/* Values	of WFSSIUSTATUS.fwSensors [WFS_SIU	_HANDSETSENSOR] */	
#define #define	WFS_SIU_OFF_THE_HOOK WFS_SIU_ON_THE_HOOK	(0x0001) (0x0002)	
	of WFSSIUCAPS.fwSensors [WFS_SIU_E] WFSSIUCAPS.fwSensors [WFS_SIU_HAND;		
#define		(0×0001)	
#define #define	WFS_SIU_AUTO WFS_SIU_SEMI_AUTO	(0x0002) (0x0004)	
	of WFSSIUSTATUS.fwSensors [WFS_SIU WFSSIUCAPS.fwSensors [WFS_SIU_AMBL WFSSIUPORTEVENT.wPortStatus WFSSIUPORTERROR.wPortStatus */		
#define		(0x0001)	
#define #define	WFS_SIU_DARK WFS_SIU_MEDIUM_LIGHT	(0x0002) (0x0004)	
#define	WFS_SIU_LIGHT	(0x0008)	
#define	WFS_SIU_VERY_LIGHT	(0x0010)	
<pre>/* Values of WFSSIUSTATUS.fwAuxiliaries [WFS_SIU_UPS] WFSSIUCAPS.fwAuxiliaries [WFS_SIU_UPS] WFSSIUPORTEVENT.wPortStatus WFSSIUPORTERROR.wPortStatus */</pre>			
#define WF		(0x0002)	
	'S_SIU_ENGAGED 'S_SIU_POWERING	(0x0004) (0x0008)	
#define WF	S_SIU_RECOVERED	(0x0010)	
/* Values	of WFSSIUCAPS.fwType */		
#define #define		(0x0001) (0x0002)	
#define	WFS_SIU_DOORS WFS_SIU_INDICATORS	(0x0002) (0x0004)	
#define #define	WFS_SIU_AUXILIARIES WFS SIU GUIDLIGHTS	(0x0008) (0x0010)	
#der me	WFS_SIU_GUIDLIGHIS	(0x0010)	
/* Values #define	of WFSSIUCAPS.fwAuxiliaries [WFS_S] WFS_SIU_HEADSET_DETECTION	<pre>IU_ENHANCEDAUDIOCONTROL] */ (0x0001)</pre>	
#define	WFS_SIU_MODE_CONTROLLABLE	(0x0002)	
	of WFSSIUENABLE.fwSensors [] WFSSIUENABLE.fwDoors [] WFSSIUENABLE.fwIndicators [] WFSSIUENABLE.fwAuxiliaries [] WFSSIUENABLE.fwGuidLights [] WFSSIUSETPORTS.fwDoors [] WFSSIUSETPORTS.fwIndicators [] WFSSIUSETPORTS.fwAuxiliaries [] WFSSIUSETPORTS.fwGuidLights []	* /	
#define	WFS_SIU_NO_CHANGE	(0x0000)	
#define #define	WFS_SIU_ENABLE_EVENT WFS_SIU_DISABLE_EVENT	(0x0001) (0x0002)	
#derine	ML9_9T0_DT949TF_FAFNI	(UXUUU2)	
/* Values	of WFSSIUSETPORTS.fwDoors [] WFSSIUSETDOOR.fwCommand [] */		
#define	WFS_SIU_BOLT	(0x0001)	
#define	WFS_SIU_UNBOLT	(0x0002)	

```
/* Values of WFSSIUSETPORTS.fwAuxiliaries [WFS_SIU_UPS]
      WFSSIUSETAUXILIARY.wAuxiliary [WFS SIU UPS] */
#define WFS_SIU_ENGAGE
                                                (0 \times 0001)
#define WFS_SIU_DISENGAGE
                                                (0x0002)
/* Values of WFSSIUCAPS.fwAutoStartupMode
         WFSSIUSETSTARTUPTIME.wMode
          WFSSIUGETSTARTUPTIME.wMode */
#define WFS_SIU_AUTOSTARTUP_CLEAR
                                               (0x0001)
#define WFS SIU AUTOSTARTUP SPECIFIC
                                               (0 \times 0002)
#define WFS_SIU_AUTOSTARTUP_DAILY
                                                (0x0004)
#define WFS_SIU_AUTOSTARTUP_WEEKLY
                                                (0x0008)
/* values of WFSSIUSTATUS.wAntiFraudModule */
                                                (0)
#define
           WFS_SIU_AFMNOTSUPP
          WFS SIU AFMOK
#define
                                                (1)
#define WFS_SIU_AFMINOP
                                                (2)
#define
           WFS SIU AFMDEVICEDETECTED
                                                (3)
          WFS_SIU_AFMUNKNOWN
#define
                                                (4)
/* XFS SIU Errors */
#define
           WFS_ERR_SIU_INVALID_PORT
                                              (-(SIU_SERVICE_OFFSET + 1))
#define
           WFS_ERR_SIU_SYNTAX
                                               (-(SIU_SERVICE_OFFSET + 2))
                                               (-(SIU SERVICE OFFSET + 3))
#define
           WFS ERR SIU PORT ERROR
#define
          WFS_ERR_SIU_POWERSAVETOOSHORT
                                               (-(SIU_SERVICE_OFFSET + 4))
/*-----*/
/* SIU Info Command Structures and variables */
/*_____*
typedef struct _wfs_siu_status
   WORD
                   fwDevice;
                 fwDevice;
fwSensors [WFS_SIU_SENSORS_SIZE];
fwDoors [WFS_SIU_DOORS_SIZE];
fwIndicators [WFS_SIU_INDICATORS_SIZE];
fwAuxiliaries [WFS_SIU_AUXILIARIES_SIZE];
   WORD
   WORD
   WORD
   WORD
   WORD
                  fwGuidLights [WFS_SIU_GUIDLIGHTS_SIZE];
                  lpszExtra;
   LPSTR
   USHORT
                   usPowerSaveRecoveryTime;
   WORD
                   wAntiFraudModule;
} WFSSIUSTATUS, *LPWFSSIUSTATUS;
typedef struct _wfs_siu_caps
    WORD
                   wClass;
   WORD
                   fwType;
   WORD
                  fwSensors [WFS_SIU_SENSORS_SIZE];
                 fwDoors [WFS_SIU_DOORS_SIZE];
fwIndicators [WFS_SIU_INDICATORS_SIZE];
fwAuxiliaries [WFS_SIU_AUXILIARIES_SIZE];
   WORD
   WORD
   WORD
   WORD
                  fwGuidLights [WFS_SIU_GUIDLIGHTS_SIZE];
   LPSTR
                   lpszExtra;
                   bPowerSaveControl;
   BOOL
                   fwAutoStartupMode;
   WORD
                   bAntiFraudModule;
   BOOL
} WFSSIUCAPS, *LPWFSSIUCAPS;
typedef struct wfs_siu_get_startup_time
{
   WORD
                   wMode;
   LPSYSTEMTIME
                  lpStartTime;
} WFSSIUGETSTARTUPTIME, *LPWFSSIUGETSTARTUPTIME
/*_____
```

```
/* SIU Execute Command Structures */
/*______
typedef struct _wfs_siu_enable
   WORD
                  fwSensors [WFS_SIU_SENSORS_SIZE];
                  fwDoors [WFS_SIU_DOORS_SIZE];
   WORD
   WORD
                  fwIndicators [WFS_SIU_INDICATORS_SIZE];
   WORD
                  fwAuxiliaries [WFS_SIU_AUXILIARIES_SIZE];
   WORD
                  fwGuidLights [WFS_SIU_GUIDLIGHTS_SIZE];
   LPSTR
                  lpszExtra;
} WFSSIUENABLE, *LPWFSSIUENABLE;
typedef struct _wfs_siu_set_ports
ł
                  fwDoors [WFS_SIU_DOORS_SIZE];
   WORD
   WORD
                  fwIndicators [WFS_SIU_INDICATORS_SIZE];
   WORD
                  fwAuxiliaries [WFS_SIU_AUXILIARIES_SIZE];
   WORD
                  fwGuidLights [WFS_SIU_GUIDLIGHTS_SIZE];
   LPSTR
                  lpszExtra;
} WFSSIUSETPORTS, *LPWFSSIUSETPORTS;
typedef struct _wfs_siu_set_door
   WORD
                  wDoor;
   WORD
                  fwCommand;
} WFSSIUSETDOOR, *LPWFSSIUSETDOOR;
typedef struct _wfs_siu_set_indicator
   WORD
                  wIndicator;
   WORD
                  fwCommand;
} WFSSIUSETINDICATOR, *LPWFSSIUSETINDICATOR;
typedef struct _wfs_siu_set_auxiliary
   WORD
                  wAuxiliary;
   WORD
                  fwCommand;
} WFSSIUSETAUXILIARY, *LPWFSSIUSETAUXILIARY;
typedef struct _wfs_siu_set_guidlight
   WORD
                  wGuidLight;
   WORD
                  fwCommand;
} WFSSIUSETGUIDLIGHT, *LPWFSSIUSETGUIDLIGHT;
typedef struct _wfs_siu_power_save_control
   USHORT
                  usMaxPowerSaveRecoveryTime;
} WFSSIUPOWERSAVECONTROL, *LPWFSSIUPOWERSAVECONTROL;
typedef struct wfs_siu_set_startup_time
   WORD
                  wMode;
                  lpStartTime;
   LPSYSTEMTIME
} WFSSIUSETSTARTUPTIME, *LPWFSSIUSETSTARTUPTIME
/*_____
/* SIU Message Structures */
/*_____*
typedef struct _wfs_siu_port_event
   WORD
                  wPortType;
   WORD
                  wPortIndex;
   WORD
                  wPortStatus;
   LPSTR
                  lpszExtra;
```

```
} WFSSIUPORTEVENT, *LPWFSSIUPORTEVENT;
typedef struct _wfs_siu_port_error
{
                   wPortType;
wPortIndex;
    WORD
    WORD
                   PortError;
   HRESULT
                   wPortStatus;
   WORD
   LPSTR
                    lpszExtra;
} WFSSIUPORTERROR, *LPWFSSIUPORTERROR;
typedef struct _wfs_siu_power_save_change
    USHORT
                   usPowerSaveRecoveryTime;
} WFSSIUPOWERSAVECHANGE, *LPWFSSIUPOWERSAVECHANGE;
/* restore alignment */
#pragma pack (pop)
#ifdef __cplusplus
} /*extern "C"*/
,
#endif
#endif /* __INC_XFSSIU_H */
```